

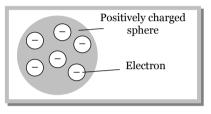
Atomic Structure

Important Atomic Models

(1) Thomson's model

J.J. Thomson gave the first idea regarding structure of atom. According to this model.

(i) An atom is a solid sphere in which entire and positive charge and it's mass is uniformly distributed and in which negative charge (*i.e.* electron) are embedded like seeds in watermelon.



Success and failure

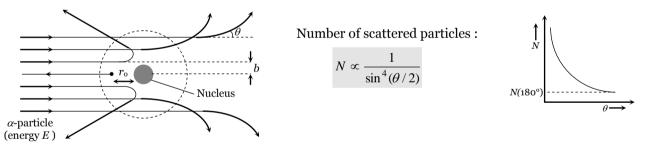
Explained successfully the phenomenon of thermionic emission, photoelectric emission and ionization.

The model fail to explain the scattering of α - particles and it cannot explain the origin of spectral lines observed in the spectrum of hydrogen and other atoms.

(2) Rutherford's model

Rutherford's *a*-particle scattering experiment

Rutherford performed experiments on the scattering of alpha particles by extremely thin gold foils and made the following observations



(i) Most of the α -particles pass through the foil straight away undeflected.

(ii) Some of them are deflected through small angles.

(iii) A few α -particles (1 in 1000) are deflected through the angle more than 90°.

(iv) A few α -particles (very few) returned back *i.e.* deflected by 180°.

(v) Distance of closest approach (Nuclear dimension)

The minimum distance from the nucleus up to which the α -particle approach, is called the distance of closest approach (r_0). From figure $r_0 = \frac{1}{4\pi\varepsilon_0} \cdot \frac{Ze^2}{E}$; $E = \frac{1}{2}mv^2 = \text{K.E. of } \alpha$ -particle

(vi) Impact parameter (b) : The perpendicular distance of the velocity vector (\vec{v}) of the α -particle from the centre of the nucleus when it is far away from the nucleus is known as impact parameter. It is given as

$$b = \frac{Ze^2 \cot(\theta/2)}{4\pi\varepsilon_0 \left(\frac{1}{2}mv^2\right)} \implies b \propto \cot(\theta/2)$$

2 Atomic Structure

Note: \Box If *t* is the thickness of the foil and *N* is the number of α -particles scattered in a

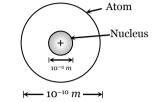
particular direction (
$$\theta$$
 = constant), it was observed that $\frac{N}{t}$ = constant $\Rightarrow \frac{N_1}{N_2} = \frac{t_1}{t_2}$

After Rutherford's scattering of α -particles experiment, following conclusions were made as regard as atomic structure :

(a) Most of the mass and all of the charge of an atom concentrated in a very small region is called atomic nucleus.

(b) Nucleus is positively charged and it's size is of the order of $10^{-15} m \approx 1$ *Fermi*.

(c) In an atom there is maximum empty space and the electrons revolve around the nucleus in the same way as the planets revolve around the sun.



Size of the nucleus = 1 Fermi = $10^{-15} m$ Size of the atom 1 Å = $10^{-10} m$

Draw backs

(i) Stability of atom : It could not explain stability of atom because according to classical electrodynamic theory an accelerated charged particle should continuously radiate energy. Thus an electron moving in an

circular path around the nucleus should also radiate energy and thus move into smaller and smaller orbits of gradually decreasing radius and it should ultimately fall into nucleus.

(ii) According to this model the spectrum of atom must be continuous where as practically it is a line spectrum.

(iii) It did not explain the distribution of electrons outside the nucleus.

(3) Bohr's model

Bohr proposed a model for hydrogen atom which is also applicable for some lighter atoms in which a single electron revolves around a stationary nucleus of positive charge *Ze* (called hydrogen like atom)

Bohr's model is based on the following postulates.

(i) The electron can revolve only in certain discrete non-radiating orbits, called stationary orbits, for which total angular momentum of the revolving electrons is an integral multiple of $\frac{h}{2\pi}$ (= \hbar)

i.e.
$$L = n \left(\frac{h}{2\pi}\right) = mvr$$
; where $n = 1, 2, 3, \dots = Principal$ quantum number

(ii) The radiation of energy occurs only when an electron jumps from one permitted orbit to another.

When electron jumps from higher energy orbit (E_1) to lower energy orbit (E_2) then difference of energies of these orbits *i.e.* $E_1 - E_2$ emits in the form of photon. But if electron goes from E_2 to E_1 it absorbs the same amount of energy.

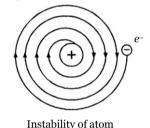


Note :

According to Bohr theory the momentum of an e^- revolving in second orbit of H_2 atom

will be $\frac{h}{\pi}$

□ For an electron in the n^{th} orbit of hydrogen atom in Bohr model, circumference of orbit $= n\lambda$; where $\lambda = \text{de-Broglie}$ wavelength.



Bohr's Orbits (For Hydrogen and H₂-Like Atoms).

(1) Radius of orbit

For an electron around a stationary nucleus the electrostatics force of attraction provides the necessary centripetal force

i.e.
$$\frac{1}{4\pi\varepsilon_0} \frac{(Ze)e}{r^2} = \frac{mv^2}{r}$$
(i) also $mvr = \frac{nh}{2\pi}$ (ii)

From equation (i) and (ii) radius of n^{th} orbit

$$r_{n} = \frac{n^{2}h^{2}}{4\pi^{2}kZme^{2}} = \frac{n^{2}h^{2}\varepsilon_{0}}{\pi mZe^{2}} = 0.53 \frac{n^{2}}{Z} \mathring{A} \qquad \left[\text{where } k = \frac{1}{4\pi\varepsilon_{0}} \right]$$

$$\Rightarrow r_{n} \propto \frac{n^{2}}{Z}$$

Note : \Box The radius of the innermost orbit (n = 1) hydrogen atom (z = 1) is called Bohr's radius a_0

i.e. $a_0 = 0.53 \text{ Å}$.

(2) Speed of electron

From the above relations, speed of electron in n^{th} orbit can be calculated as

$$v_n = \frac{2\pi k Z e^2}{nh} = \frac{Z e^2}{2\varepsilon_0 nh} = \left(\frac{c}{137}\right) \cdot \frac{Z}{n} = 2.2 \times 10^6 \frac{Z}{n} m / sec$$

where (*c* = speed of light $3 \times 10^8 m/s$)

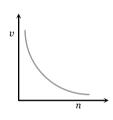
Note : **D** The ratio of speed of an electron in ground state in Bohr's first orbit of hydrogen atom to

velocity of light in air is equal to $\frac{e^2}{2\varepsilon_0 ch} = \frac{1}{137}$ (where c = speed of light in air)

(3) Some other quantities

For the revolution of electron in n^{th} orbit, some other quantities are given in the following table

Quantity	Formula	Dependency on <i>n</i> and <i>Z</i>
(1) Angular speed	$\omega_n = \frac{v_n}{r_n} = \frac{\pi m z^2 e^4}{2\varepsilon_0^2 n^3 h^3}$	$\omega_n \propto \frac{Z^2}{n^3}$
(2) Frequency	$v_n = \frac{\omega_n}{2\pi} = \frac{mz^2 e^4}{4\varepsilon_0^2 n^3 h^3}$	$v_n \propto \frac{Z^2}{n^3}$
(3) Time period	$T_{n} = \frac{1}{v_{n}} = \frac{4\varepsilon_{0}^{2}n^{3}h^{3}}{mz^{2}e^{4}}$	$T_n \propto \frac{n^3}{Z^2}$
(4) Angular momentum	$L_n = m v_n r_n = n \left(\frac{h}{2\pi}\right)$	$L_n \propto n$
(5) Corresponding current	$i_n = e v_n = \frac{mz^2 e^5}{4\varepsilon_0^2 n^3 h^3}$	$i_n \propto \frac{Z^2}{n^3}$
(6) Magnetic moment	$M_n = i_n A = i_n \left(\pi r_n^2 \right)$	$M_n \propto n$



4 Atomic Structure

	(where $\mu_0 = \frac{eh}{4\pi m}$ = Bohr magneton)	
(7) Magnetic field	$B = \frac{\mu_0 i_n}{2r_n} = \frac{\pi n^2 z^3 e^7 \mu_0}{8\varepsilon_0^3 n^5 h^5}$	$B \propto \frac{Z^3}{n^5}$

(4) Energy

(i) **Potential energy :** An electron possesses some potential energy because it is found in the field of nucleus potential energy of electron in *n*th orbit of radius r_n is given by $U = k \cdot \frac{(Ze)(-e)}{r_n} = -\frac{kZe^2}{r_n}$

(ii) **Kinetic energy :** Electron posses kinetic energy because of it's motion. Closer orbits have greater kinetic energy than outer ones.

As we know $\frac{mv^2}{r_n} = \frac{k.(Ze)(e)}{r_n^2} \Rightarrow$ Kinetic energy $K = \frac{kZe^2}{2r_n} = \frac{|U|}{2}$

(iii) **Total energy :** Total energy (*E*) is the sum of potential energy and kinetic energy *i.e.* E = K + U

$$\Rightarrow E = -\frac{kZe^2}{2r_n} \text{ also } r_n = \frac{n^2h^2\varepsilon_0}{\pi mze^2}. \text{ Hence } E = -\left(\frac{me^4}{8\varepsilon_0^2h^2}\right) \cdot \frac{z^2}{n^2} = -\left(\frac{me^4}{8\varepsilon_0^2ch^3}\right)ch\frac{z^2}{n^2} = -Rch\frac{Z^2}{n^2} = -13.6\frac{Z^2}{n^2}eV$$

where $R = \frac{me^4}{8\varepsilon_0^2 ch^3}$ = Rydberg's constant = 1.09 × 10⁷ per metre

Note : \Box Each Bohr orbit has a definite energy

- $\Box \quad \text{For hydrogen atom } (Z = 1) \Rightarrow E_n = -\frac{13.6}{n^2} eV$
- □ The state with n = 1 has the lowest (most negative) energy. For hydrogen atom it is $E_1 = -13.6$ eV.
- $\square Rch = \text{Rydberg's energy} \simeq 2.17 \times 10^{-18} J \simeq 31.6 \, eV \,.$

$$\Box \quad E = -K = \frac{U}{2}.$$

(iv) **Ionisation energy and potential :** The energy required to ionise an atom is called ionisation energy. It is the energy required to make the electron jump from the present orbit to the infinite orbit.

Hence
$$E_{ionisation} = E_{\infty} - E_n = 0 - \left(-13.6\frac{Z^2}{n^2}\right) = +\frac{13.6Z^2}{n^2}eV$$

+ 13.6(1)²

For H₂-atom in the ground state $E_{ionisation} = \frac{+13.6(1)^2}{n^2} = 13.6 \, eV$

The potential through which an electron need to be accelerated so that it acquires energy equal to the ionisation energy is called ionisation potential. $V_{ionisation} = \frac{E_{ionisation}}{\rho}$

(v) **Excitation energy and potential :** When the electron is given energy from external source, it jumps to higher energy level. This phenomenon is called excitation.

The minimum energy required to excite an atom is called excitation energy of the particular excited state and corresponding potential is called exciting potential.

$$E_{Excitation} = E_{Final} - E_{Initial}$$
 and $V_{Excitation} = \frac{E_{excitation}}{e}$

(vi) **Binding energy (B.E.)**: Binding energy of a system is defined as the energy released when it's constituents are brought from infinity to form the system. It may also be defined as the energy needed to separate it's constituents to large distances. If an electron and a proton are initially at rest and brought from

large distances to form a hydrogen atom, 13.6 *eV* energy will be released. The binding energy of a hydrogen atom is therefore 13.6 *eV*.

Note :
$$\Box$$
 For hydrogen atom principle quantum number $n = \sqrt{\frac{13.6}{(B.E.)}}$.

(5) Energy level diagram

The diagrammatic description of the energy of the electron in different orbits around the nucleus is called energy level diagram.

 $n = \infty$ $n = 4$ $n = 3$ $n = 2$ $n = 1$	Infinite Fourth Third Second First	Infinite Third Second First Ground	$E_{\infty} = 0 \ eV$ $E_{4} = -0.85 \ eV$ $E_{3} = -1.51 \ eV$ $E_{2} = -3.4 \ eV$ $E_{1} = -13.6 \ eV$	0 eV - 0.85 Z^2 - 1.51 Z^2 - 3.4 Z^2 - 13.6 Z^2	0 eV + 0.85 eV + 1.51 eV + 3.4 eV + 13.6 eV
Principle quantum number	Orbit	Excited state	Energy for <i>H</i> ₂ – atom	Energy for <i>H</i> ₂ – like atom	Ionisation energy from this level (for H_2 – atom)

Energy	level	diagram	of hv	drogen	/hvdro	gen like atom
		and and	U 1 1 y		/ 11.5 @ 1 0	Son mic acom

Note : \Box In hydrogen atom excitation energy to excite electron from ground state to first excited state will be $-3.4 - (-13.6) = 10.2 \ eV$.

and from ground state to second excited state it is $[-1.51 - (-13.6) = 12.09 \ eV]$.

□ In an H_2 atom when e^- makes a transition from an excited state to the ground state it's kinetic energy increases while potential and total energy decreases.

(6) Transition of electron

When an electron makes transition from higher energy level having energy $E_2(n_2)$ to a lower energy level having energy $E_1(n_1)$ then a photon of frequency ν is emitted

(i) Energy of emitted radiation

$$\Delta E = E_2 - E_1 = \frac{-RchZ^2}{n_2^2} - \left(-\frac{RchZ^2}{n_1^2}\right) = 13.6Z^2 \left(\frac{1}{n_1^2} - \frac{1}{n_2^2}\right) \qquad \qquad \underbrace{E_2 \qquad n_2}_{E_1} \Delta E, v, \lambda$$
(ii) Frequency of emitted radiation
$$\Delta E = E_1 - E_2 - E_1 + \frac{1}{n_1^2} + \frac{1}{n_2^2} + \frac{1}{n_2^2} + \frac{1}{n_2^2} + \frac{1}{n_1^2} + \frac{1}{n_2^2} + \frac{1}{n_1^2} + \frac{1}{n_2^2} + \frac{1}{n_1^2} + \frac{1}{n_1^2} + \frac{1}{n_2^2} + \frac{1}{n_1^2} + \frac$$

$$\Delta E = h \nu \Longrightarrow \nu = \frac{\Delta E}{h} = \frac{E_2 - E_1}{h} = Rc Z^2 \left(\frac{1}{n_1^2} - \frac{1}{n_2^2}\right)$$

(iii) Wave number/wavelength

Wave number is the number of waves in unit length
$$\overline{v} = \frac{1}{\lambda} = \frac{v}{c}$$

$$\Rightarrow \frac{1}{\lambda} = RZ^{2} \left(\frac{1}{n_{1}^{2}} - \frac{1}{n_{2}^{2}} \right) = \frac{13.6Z^{2}}{hc} \left(\frac{1}{n_{1}^{2}} - \frac{1}{n_{2}^{2}} \right)$$

(iv) **Number of spectral lines** : If an electron jumps from higher energy orbit to lower energy orbit it emits raidations with various spectral lines.

If electron falls from orbit n_2 to n_1 then the number of spectral lines emitted is given by

$$N_E = \frac{(n_2 - n_1 + 1)(n_2 - n_1)}{2}$$

If electron falls from n^{th} orbit to ground state (*i.e.* $n_2 = n$ and $n_1 = 1$) then number of spectral lines emitted $N_E = \frac{n(n-1)}{n}$

$$V_E = \frac{1}{2}$$

6 Atomic Structure

- **Note** : \Box Absorption spectrum is obtained only for the transition from lowest energy level to higher energy levels. Hence the number of absorption spectral lines will be (n 1).
- (v) **Recoiling of an atom** : Due to the transition of electron, photon is emitted and the atom is recoiled

Recoil momentum of atom = momentum of photon =
$$\frac{h}{\lambda} = hRZ^2 \left(\frac{1}{n_1^2} - \frac{1}{n_2^2}\right)$$

Also recoil energy of atom $= \frac{p^2}{2m} = \frac{h^2}{2m\lambda^2}$ (where m = mass of recoil atom)

(7) Drawbacks of Bohr's atomic model

(i) It is valid only for one electron atoms, $e.g. : H, He^+, Li^{+2}, Na^{+1}$ etc.

(ii) Orbits were taken as circular but according to Sommerfield these are elliptical.

(iii) Intensity of spectral lines could not be explained.

(iv) Nucleus was taken as stationary but it also rotates on its own axis.

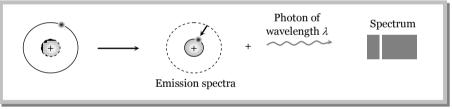
(v) It could not be explained the minute structure in spectrum line.

(vi) This does not explain the Zeeman effect (splitting up of spectral lines in magnetic field) and Stark effect (splitting up in electric field)

(vii) This does not explain the doublets in the spectrum of some of the atoms like sodium (5890Å & 5896Å)

Hydrogen Spectrum and Spectral Series

When hydrogen atom is excited, it returns to its normal unexcited (or ground state) state by emitting the energy it had absorbed earlier. This energy is given out by the atom in the form of radiations of different wavelengths as the electron jumps down from a higher to a lower orbit. Transition from different orbits cause different wavelengths, these constitute spectral series which are characteristic of the atom emitting them. When observed through a spectroscope, these radiations are imaged as sharp and straight vertical lines of a single colour.



Spectral series

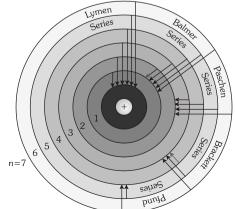
The spectral lines arising from the transition of electron forms a spectra series.

(i) Mainly there are five series and each series is named after it's discover as Lymen series, Balmer series, Paschen series, Bracket series and Pfund series.

(ii) According to the Bohr's theory the wavelength of the radiations emitted from hydrogen atom is given by

$$\frac{1}{\lambda} = R \left[\frac{1}{n_1^2} - \frac{1}{n_2^2} \right]$$

where n_2 = outer orbit (electron jumps from this orbit), n_1 = inner orbit (electron falls in this orbit)



(iii) First line of the series is called first member, for this line wavelength is maximum (λ_{max})

Spectral series	Transition	Wavelength $(\lambda) = \frac{n_1^2 n_2}{(n_2^2 - n_2)^2}$	$\frac{\lambda_{\max}}{\lambda_{\min}} = \frac{(n+1)^2}{(2n+1)}$	Region	
		Maximum wavelength $(n_1 = n \text{ and } n_2 = n+1)$	Minimum wavelength $(n_2 = \infty, n_1 = n)$		
		$\lambda_{\max} = \frac{n^2 (n+1)^2}{(2n+1)R}$	$\lambda_{\min} = \frac{n^2}{R}$		
1. Lymen series	$n_2 = 2, 3, 4 \dots \infty$ $n_1 = 1$	$\lambda_{\max} = \frac{(1)^2 (1+1)^2}{(2 \times 1 + 1)R} = \frac{4}{3R}$	$n_1 = n = 1$ $\lambda_{\min} = \frac{1}{R}$	$\frac{4}{3}$	Ultraviolet region
2.Balmer series	$n_2 = 3, 4, 5 \dots \infty$ $n_1 = 2$	$n_1 = n = 2, \ n_2 = 2 + 1 = 3$ $\lambda_{\max} = \frac{36}{5R}$	$\lambda_{\min} = \frac{4}{R}$	$\frac{9}{5}$	Visible region
3. Paschen series	$n_2 = 4, 5, 6 \dots \infty$ $n_1 = 3$	$n_1 = n = 3, n_2 = 3 + 1 = 4$ $\lambda_{\max} = \frac{144}{7R}$	$n_1 = n = 3$ $\lambda_{\min} = \frac{9}{R}$	$\frac{16}{7}$	Infrared region
4. Bracket series	$n_2 = 5, 6, 7 \dots \infty$ $n_1 = 4$	$n_1 = n = 4, n_2 = 4 + 1 = 5$ $\lambda_{\max} = \frac{400}{9R}$	$n_1 = n = 4$ $\lambda_{\min} = \frac{16}{R}$	$\frac{25}{9}$	Infrared region
5. Pfund series	$n_2 = 6, 7, 8 \dots \infty$ $n_1 = 5$	$n_1 = \lambda = 5, n_2 = 5 + 1 = 6$ $\lambda_{\max} = \frac{900}{11R}$	$\lambda_{\min} = \frac{25}{R}$	$\frac{36}{11}$	Infrared region

(iv) Last line of the series ($n_2 = \infty$) is called series limit, for this line wavelength is minimum (λ_{\min})

Quantum Numbers.

An atom contains large number of shells and subshells. These are distinguished from one another on the basis of their size, shape and orientation (direction) in space. The parameters are expressed in terms of different numbers called quantum number.

Quantum numbers may be defined as a set of four number with the help of which we can get complete information about all the electrons in an atom. It tells us the address of the electron *i.e.* location, energy, the type of orbital occupied and orientation of that orbital.

(1) **Principal Quantum number (***n***) :** This quantum number determines the main energy level or shell in which the electron is present. The average distance of the electron from the nucleus and the energy of the

electron depends on it. $E_n \propto \frac{1}{r^2}$ and $r_n \propto r$

$$E_n \propto \frac{1}{n^2}$$
 and $r_n \propto n^2$ (in *H*-atom)

The principal quantum number takes whole number values, $n = 1, 2, 3, 4, \dots, \infty$

(2) Orbital quantum number (l) or azimuthal quantum number (l)

This represents the number of subshells present in the main shell. These subsidiary orbits within a shell will be denoted as 1, 2, 3, 4 ... or s, p, d, f ... This tells the shape of the subshells.

The orbital angular momentum of the electron is given as $L = \sqrt{l(l+1)} \frac{h}{2\pi}$ (for a particular value of *n*).

For a given value of *n* the possible values of *l* are $l = 0, 1, 2, \dots$ upto (n - 1)

(3) **Magnetic quantum number** (m_l) : An electron due to it's angular motion around the nucleus generates an electric field. This electric field is expected to produce a magnetic field. Under the influence of external magnetic field, the electrons of a subshell can orient themselves in certain preferred regions of space around the nucleus called orbitals.

8 Atomic Structure

The magnetic quantum number determines the number of preferred orientations of the electron present in a subshell.

The angular momentum quantum number *m* can assume all integral value between -l to +l including zero. Thus m_l can be -1, 0, +1 for l = 1. Total values of m_l associated with a particular value of *l* is given by (2l + 1).

(4) Spin (magnetic) quantum number (m_s) : An electron in atom not only revolves around the nucleus but also spins about its own axis. Since an electron can spin either in clockwise direction or in anticlockwise direction. Therefore for any particular value of magnetic quantum number, spin quantum

number can have two values, *i.e.* $m_s = \frac{1}{2}$ (Spin up) or $m_s = -\frac{1}{2}$ (Spin down)

This quantum number helps to explain the magnetic properties of the substance.

Electronic Configurations of Atoms

The distribution of electrons in different orbitals of an atom is called the electronic configuration of the atom. The filling of electrons in orbitals is governed by the following rules.

(1) Pauli's exclusion principle

"It states that no two electrons in an atom can have all the four quantum number $(n, l, m_l \text{ and } m_s)$ the same."

It means each quantum state of an electron must have a different set of quantum numbers n, l, m_l and m_s . This principle sets an upper limit on the number of electrons that can occupy a shell.

 $N_{\rm max}$ in one shell = $2n^2;$ Thus $N_{\rm max}$ in $K,\,L,\,M,\,N\,\dots$ shells are 2, 8, 18, 32,

Note : \Box The maximum number of electrons in a subshell with orbital quantum number *l* is 2(2l + 1)

1).

(2) Aufbau principle

Electrons enter the orbitals of lowest energy first.

As a general rule, a new electron enters an empty orbital for which (n + l) is minimum. In case the value (n + l) is equal for two orbitals, the one with lower value of *n* is filled first.

Thus the electrons are filled in subshells in the following order (memorize)

1s, 2s, 2p, 3s, 3p, 4s, 3d, 4p, 5s, 4d, 5p, 6s, 4f, 5d, 6p, 7s, 5f, 6d, 7p,

(3) Hund's Rule

When electrons are added to a subshell where more than one orbital of the same energy is available, their spins remain parallel. They occupy different orbitals until each one of them has at least one electron. Pairing starts only when all orbitals are filled up.

Pairing takes place only after filling 3, 5 and 7 electrons in *p*, *d* and *f* orbitals, respectively.

n = 4

n = 3

n = 2

n = 1

М

 $E^{\prime\prime\prime}, \lambda^{\prime\prime\prime}$

 $E^{\prime\prime}, \lambda^{\prime\prime}$

 E', λ'

Concepts

With the increase in principal quantum number the energy difference between the two successive energy level decreases, while wavelength of spectral line increases.

$$\begin{split} E' &> E'' > E''' \\ \lambda' &< \lambda'' < \lambda''' \\ E &= E' + E'' + E''' \\ \frac{1}{\lambda} &= \frac{1}{\lambda'} + \frac{1}{\lambda''} + \frac{1}{\lambda'''} \end{split}$$



 $R(=1.09 \times 10^7 \text{ m}^{-1})$ is the value of Rydberg constant when the nucleus is considered to be infinitely massive as compared to the revolving electron. In other words, the nucleus is considered to be stationary.

 $E.\lambda$

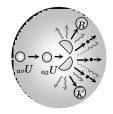
In case, the nucleus is not infinitely massive or stationary, then the value of Rydberg constant is given as $\mathbf{R}' = \frac{\mathbf{R}}{1 + \frac{\mathbf{m}}{2}}$

where m is the mass of electron and M is the mass of nucleus.

Atomic spectrum is a line spectrum

Each atom has it's own characteristic allowed orbits depending upon the electronic configuration. Therefore photons emitted during transition of electrons from one allowed orbit to inner allowed orbit are of some definite energy only. They do not have a continuous graduation of energy. Therefore the spectrum of the emitted light has only some definite lines and therefore atomic spectrum is line spectrum.

Ust as dots of light of only three colours combine to form almost every conceivable colour on T.V. screen, only about 100 distinct kinds of atoms combine to form all the materials in the universe.



Nuclear Physics & Radioactivity

10 Atomic Structure

Rutherford's α -scattering experiment established that the mass of atom is concentrated with small positively charged region at the centre which is called 'nucleus'.

Nuclei are made up of proton and neutron. The number of protons in a nucleus (called the atomic number or proton number) is represented by the symbol Z. The number of neutrons (neutron number) is represented by N. The total number of neutrons and protons in a nucleus is called it's mass number A so A = Z + N.

Neutrons and proton, when described collectively are called *nucleons*.

Nucleus contains two types of particles : Protons and neutrons

Nuclides are represented as $_{Z}X^{A}$; where X denotes the chemical symbol of the

element.

Neutron

Neutron is a fundamental particle which is essential constituent of all nuclei except that of hydrogen atom. It was discovered by Chadwick.

(1) The charge of neutron : It is neutral

- (2) The mass of neutron : $1.6750 \times 10^{-27} kg$
- (3) It's spin angular momentum : $\frac{1}{2} \times \left(\frac{h}{2\pi}\right) J s$

(4) It's magnetic moment : $9.57 \times 10^{-27} J/Tesla$

(5) It's half life : 12 minutes

(6) Penetration power : High

A free neutron outside the nucleus is unstable and decays into proton and electron.

 $_{0}n^{1} \rightarrow _{1}H^{1} + _{-1}\beta^{0} + \overline{\nu}_{\text{Antinutrino}}$

(7) Types : Neutrons are of two types slow neutron and fast neutron, both are fully capable of penetrating a nucleus and causing artificial disintegration.

Thermal neutrons

Fast neutrons can be converted into slow neutrons by certain materials called moderator's (Paraffin wax, heavy water, graphite) when fast moving neutrons pass through a moderator, they collide with the molecules of the moderator, as a result of this, the energy of moving neutron decreases while that of the molecules of the moderator increases. After sometime they both attains same energy. The neutrons are then in thermal equilibrium with the molecules of the moderator and are called thermal neutrons.

Note : \Box Energy of thermal neutron is about 0.025 *eV* and speed is about 2.2 *km/s*.

Nucleus

(1) Different types of nuclei

The nuclei have been classified on the basis of the number of protons (atomic number) or the total number of nucleons (mass number) as follows

(i) **Isotopes :** The atoms of element having same atomic number but different mass number are called isotopes. All isotopes have the same chemical properties. The isotopes of some elements are the following

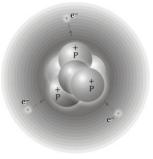
$$_{1}H^{1}, _{1}H^{2}, _{1}H^{3} = _{8}O^{16}, _{8}O^{17}, _{8}O^{18} = _{2}He^{3}, _{2}He^{4} = _{17}Cl^{35}, _{17}Cl^{37} = _{92}U^{235}, _{92}U^{238}$$

(ii) **Isobars :** The nuclei which have the same mass number (*A*) but different atomic number (*Z*) are called isobars. Isobars occupy different positions in periodic table so all isobars have different chemical properties. Some of the examples of isobars are

$$_{1}H^{3}$$
 and $_{2}He^{3}$, $_{6}C^{14}$ and $_{7}N^{14}$, $_{8}O^{17}$ and $_{9}F^{17}$

(iii) **Isotones :** The nuclei having equal number of neutrons are called isotones. For them both the atomic number (*Z*) and mass number (*A*) are different, but the value of (A - Z) is same. Some examples are

$$_{4}Be^{9}$$
 and $_{5}B^{10}$, $_{6}C^{13}$ and $_{7}N^{14}$, $_{8}O^{18}$ and $_{9}F^{19}$, $_{3}Li^{7}$ and $_{4}Be^{8}$, $_{1}H^{3}$ and $_{2}He^{4}$



(iv) **Mirror nuclei :** Nuclei having the same mass number *A* but with the proton number (*Z*) and neutron number (A - Z) interchanged (or whose atomic number differ by 1) are called mirror nuclei for example.

 $_{1}H^{3}$ and $_{2}He^{3}$, $_{3}Li^{7}$ and $_{4}Be^{7}$

(2) Size of nucleus

(i) Nuclear radius : Experimental results indicates that the nuclear radius is proportional to $A^{1/3}$, where A is the mass number of nucleus *i.e.* $R \propto A^{1/3} \Rightarrow R = R_0 A^{1/3}$, where $R_0 = 1.2 \times 10^{-15} m = 1.2 fm$.

Note : **D** Heavier nuclei are bigger in size than lighter nuclei.

(ii) Nuclear volume : The volume of nucleus is given by $V = \frac{4}{3}\pi R^3 = \frac{4}{3}\pi R_0^3 A \Longrightarrow V \propto A$

(iii) Nuclear density : Mass per unit volume of a nucleus is called nuclear density.

Nuclear density(
$$\rho$$
) = $\frac{\text{Massof nucleus}}{\text{Volume of nucleus}} = \frac{mA}{\frac{4}{3}\pi (R_0 A^{1/3})^3}$

where m = Average of mass of a nucleon (= mass of proton + mass of neutron = $1.66 \times 10^{-27} kg$) and mA = Mass of nucleus

$$\Rightarrow \rho = \frac{3m}{4\pi R_0^3} = 2.38 \times 10^{17} \, kg \, / m^3$$

• Note:□

 \Box ρ is independent of *A*, it means ρ is same of all atoms.

Density of a nucleus is maximum at it's centre and decreases as we move outwards from the nucleus.

(3) Nuclear force

Forces that keep the nucleons bound in the nucleus are called nuclear forces.

(i) Nuclear forces are short range forces. These do not exist at large distances greater than $10^{-15} m$.

(ii) Nuclear forces are the strongest forces in nature.

(iii) These are attractive force and causes stability of the nucleus.

(iv) These forces are charge independent.

(v) Nuclear forces are non-central force.

Nuclear forces are exchange forces

According to scientist Yukawa the nuclear force between the two nucleons is the result of the exchange of particles called mesons between the nucleons.

 π - mesons are of three types – Positive π meson (π), negative π meson (π), neutral π meson (π)

The force between neutron and proton is due to exchange of charged meson between them *i.e.*

$$p \rightarrow \pi^+ + n, \quad n \rightarrow p + \pi^-$$

The forces between a pair of neutrons or a pair of protons are the result of the exchange of neutral meson (π^{0}) between them *i.e.* $p \rightarrow p' + \pi^{0}$ and $n \rightarrow n' + \pi^{0}$

Thus exchange of π meson between nucleons keeps the nucleons bound together. It is responsible for the nuclear forces.



At low speeds, electromagnetic repulsion prevents the collision of nuclei



At high speeds, nuclei come close enough for the strong force to bind them together.

12 Atomic Structure

Dog-Bone analogy

The above interactions can be explained with the dog bone analogy according to which we consider the two interacting nucleons to be two dogs having a common bone clenched in between their teeth very firmly. Each one of these dogs wants to take the bone and hence they cannot be separated easily. They seem to be bound to each other with a strong attractive force (which is the bone) though the dogs themselves are strong enemies. The meson plays the same role of the common bone in between two nucleons.



(4) Atomic mass unit (amu)

The unit in which atomic and nuclear masses are measured is called atomic mass unit (amu)

$$1 amu (or 1u) = \frac{1}{12} th$$
 of mass of $_{6}C^{12}$ atom = $1.66 \times 10^{-27} kg$

Masses of electron, proton and neutrons

Mass of electron $(m_e) = 9.1 \times 10^{-31} kg = 0.0005486 amu$, Mass of proton $(m_p) = 1.6726 \times 10^{-27} kg = 1.007276 amu$ Mass of neutron $(m_n) = 1.6750 \times 10^{-27} kg = 1.00865 amu$, Mass of hydrogen atom $(m_e + m_p) = 1.6729 \times 10^{-27} kg = 1.0078 amu$

Mass-energy equivalence

According to Einstein, mass and energy are inter convertible. The Einstein's mass energy relationship is given by $E = mc^2$

If m = 1 amu, $c = 3 \times 10^8 \text{ m/sec}$ then E = 931 MeV i.e. 1 amu is equivalent to 931 MeV or 1 amu (or 1 u) = 931 MeV

(5) Pair production and pair-annihilation

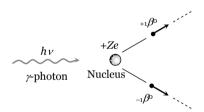
When an energetic γ -ray photon falls on a heavy substance. It is absorbed by some nucleus of the substance and an electron and a positron are produced. This phenomenon is called pair production and may be represented by the following

equation
$$hv = {}_{1}\beta^{0} + {}_{-1}\beta^{0}$$

(γ -photon) (Positron) (Electron)

The rest-mass energy of each of positron and electron is

$$E_0 = m_0 c^2 = (9.1 \times 10^{-31} \, kg) \times (3.0 \times 10^8 \, m/s)^2$$
$$= 8.2 \times 10^{-14} \, J = 0.51 \, MeV$$



Hence, for pair-production it is essential that the energy of γ -photon must be at least 2 × 0.51 = 1.02 *MeV*. If the energy of γ -photon is less than this, it would cause photo-electric effect or Compton effect on striking the matter.

The converse phenomenon pair-annihilation is also possible. Whenever an electron and a positron come very close to each other, they annihilate each other by combining together and two γ -photons (energy) are produced. This phenomenon is called pair annihilation and is represented by the following equation.

$${}_{\substack{+1}\beta^{0} \\ \text{(Positron)}} + {}_{\substack{-1}\beta^{0} \\ \text{(Electron)}} = {}_{\substack{h\nu \\ (\gamma-\text{photon})}} + {}_{\substack{h\nu \\ (\gamma-\text{photon})}}$$

(6) Nuclear stability

Among about 1500 known nuclides, less than 260 are stable. The others are unstable that decay to form other nuclides by emitting α , β -particles and γ - EM waves. (This process is called radioactivity). The stability of nucleus is determined by many factors. Few such factors are given below :

(i) Neutron-proton ratio $\left(\frac{N}{Z}$ Ratio $\right)$

The chemical properties of an atom are governed entirely by the number of protons (*Z*) in the nucleus, the stability of an atom appears to depend on both the number of protons and the number of neutrons.

For lighter nuclei, the greatest stability is achieved when the number of protons and neutrons are approximately $N = \frac{N}{N}$

equal $(N \approx Z)$ *i.e.* $\frac{N}{Z} = 1$

Heavy nuclei are stable only when they have more neutrons than protons. Thus heavy nuclei are neutron rich compared to lighter nuclei (for heavy nuclei, more is the number of protons in the nucleus, greater is the electrical repulsive force between them. Therefore more neutrons are added to provide the strong attractive forces necessary to keep the nucleus stable.)




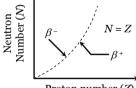
Figure shows a plot of *N* verses *Z* for the stable nuclei. For mass number upto about A = 40. For larger value of *Z* the nuclear force is unable to hold the nucleus together against the electrical repulsion of the protons unless the number of neutrons exceeds the number of protons. At *Bi* (*Z* = 83, *A* = 209), the neutron excess in N - Z = 43. There are no stable nucleides with Z > 83.

Note : \Box The nuclide ₈₃ Bi^{209} is the heaviest stable nucleus.

□ A nuclide above the line of stability *i.e.* having excess neutrons, decay through β^- emission (neutron changes into proton). Thus increasing atomic number Z and decreasing neutron number N. In β^- emission, $\frac{N}{Z}$ ratio decreases.

A nuclide below the line of stability have excess number of protons. It decays by β^+ emission, results in decreasing *Z* and increasing *N*. In β^+ emission,

the
$$\frac{N}{Z}$$
 ratio increases



Proton number (Z)

(ii) Even or odd numbers of Z or N: The stability of a nuclide is also determined by the consideration whether it contains an even or odd number of protons and neutrons.

It is found that an even-even nucleus (even Z and even N) is more stable (60% of stable nuclide have even Z and even N).

An even-odd nucleus (even Z and odd N) or odd-even nuclide (odd Z and even N) is found to be lesser sable while the odd-odd nucleus is found to be less stable.

Only five stable odd-odd nuclides are known : $_{1}H^{2}$, $_{3}Li^{6}$, $_{5}Be^{10}$, $_{7}N^{14}$ and $_{75}Ta^{180}$

(iii) Binding energy per nucleon : The stability of a nucleus is determined by value of it's binding energy per nucleon. In general higher the value of binding energy per nucleon, more stable the nucleus is

Mass Defect and Binding Energy.

(1) Mass defect (Δm)

14 Atomic Structure

It is found that the mass of a nucleus is always less than the sum of masses of it's constituent nucleons in free state. This difference in masses is called mass defect. Hence mass defect

$$\Delta m$$
 = Sum of masses of nucleons – Mass of nucleus

$$= \{Zm_{p} + (A - Z)m_{n}\} - M = \{Zm_{p} + Zm_{e} + (A - Z)m_{z}\} - M$$

where m_p = Mass of proton, m_n = Mass of each neutron, m_e = Mass of each electron

M = Mass of nucleus, Z = Atomic number, A = Mass number, M' = Mass of atom as a whole.

Note : **D** The mass of a typical nucleus is about 1% less than the sum of masses of nucleons.

(2) Packing fraction

Mass defect per nucleon is called packing fraction

Packing fraction (f) =
$$\frac{\Delta m}{A} = \frac{M - A}{A}$$
 where M = Mass of nucleus, A = Mass number

Packing fraction measures the stability of a nucleus. Smaller the value of packing fraction, larger is the stability of the nucleus.

(i) Packing fraction may be of positive, negative or zero value.

(iii) At $A = 16, f \rightarrow \text{Zero}$

(3) Binding energy (B.E.)

The neutrons and protons in a stable nucleus are held together by nuclear forces and energy is needed to pull them infinitely apart (or the

same energy is released during the formation of the nucleus). This energy is called the binding energy of the nucleus.

or

The binding energy of a nucleus may be defined as the energy equivalent to the mass defect of the nucleus.

If Δm is mass defect then according to Einstein's mass energy relation

Binding energy = $\Delta m \cdot c^2 = [\{m_p Z + m_n (A - Z)\} - M] \cdot c^2$

(This binding energy is expressed in *joule*, because Δm is measured in *kg*)

If Δm is measured in *amu* then binding energy = $\Delta m amu = [\{m_p Z + m_n (A - Z)\} - M] amu = \Delta m \times 931 MeV$

(4) Binding energy per nucleon

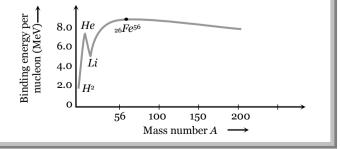
The average energy required to release a nucleon from the nucleus is called binding energy per nucleon.

Binding energy per nucleon =
$$\frac{\text{Total bind ing energy}}{\text{Mass number} (i.e. \text{ total number of nucleons})} = \frac{\Delta m \times 931}{A} \frac{MeV}{Nucleon}$$

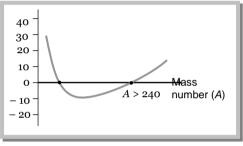
Binding energy per nucleon ∝ Stability of nucleus

Binding Energy Curve.

It is the graph between binding energy per nucleon and total number of nucleons (*i.e.* mass number A)



(1) Some nuclei with mass number A < 20 have large binding energy per nucleon than their neighbour nuclei. For example $_2He^4$, $_4Be^8$, $_6C^{12}$, $_8O^{16}$ and $_{10}Ne^{20}$. These nuclei are more stable than their neighbours.



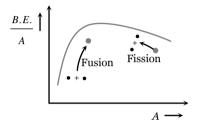
(2) The binding energy per nucleon is maximum for nuclei of mass number $A = 56 \ (_{26} Fe^{56})$. It's value is 8.8 *MeV* per nucleon.

(3) For nuclei having A > 56, binding energy per nucleon gradually decreases for uranium (A = 238), the value of binding energy per nucleon drops to 7.5 *MeV*.

Note : U When a heavy nucleus splits up into lighter nuclei, then binding energy per nucleon of lighter

nuclei is more than that of the original heavy nucleus. Thus a large amount of energy is liberated in this process (nuclear fission).

□ When two very light nuclei combines to form a relatively heavy nucleus, then binding energy per nucleon increases. Thus, energy is released in this process (nuclear fusion).



Nuclear Reactions.

The process by which the identity of a nucleus is changed when it is bombarded by an energetic particle is called nuclear reaction. The general expression for the nuclear reaction is as follows.

$$\begin{array}{c} X \\ (Parent nucleus) + (Incident particle) \end{array} \longrightarrow \begin{array}{c} C \\ (Com pound nucleus) \end{array} \longrightarrow \begin{array}{c} Y \\ (Com pound nucleus) \end{array} + \begin{array}{c} b \\ (Product particles) \end{array} + \begin{array}{c} Q \\ (Energy) \end{array}$$

Here *X* and *a* are known as reactants and *Y* and *b* are known as products. This reaction is known as (a, b) reaction and can be represented as X(a, b) *Y*

(1) **Q** value or energy of nuclear reaction

The energy absorbed or released during nuclear reaction is known as Q-value of nuclear reaction.

Q-value = (Mass of reactants – mass of products) c^2 Joules

= (Mass of reactants – mass of products) amu

If Q < 0, The nuclear reaction is known as endothermic. (The energy is absorbed in the reaction)

If Q > 0, The nuclear reaction is known as exothermic (The energy is released in the reaction)

(2) Law of conservation in nuclear reactions

(i) Conservation of mass number and charge number : In the following nuclear reaction

$$_{2}He^{4} + _{7}N^{14} \rightarrow _{8}O^{17} + _{1}H^{1}$$

Mass number $(A) \rightarrow$	Before the reaction	After the reaction
	4 +14 = 18	17 + 1 = 18
Charge number (Z) \rightarrow	2 + 7 = 9	8 + 1 = 9

(ii) Conservation of momentum : Linear momentum/angular momentum of particles before the reaction is equal to the linear/angular momentum of the particles after the reaction. That is $\Sigma p = 0$

(iii) Conservation of energy : Total energy before the reaction is equal to total energy after the reaction. Term Q is added to balance the total energy of the reaction.

(3) Common nuclear reactions

The nuclear reactions lead to artificial transmutation of nuclei. Rutherford was the first to carry out artificial transmutation of nitrogen to oxygen in the year 1919.

$$_{2}He^{4} + _{7}N^{14} \rightarrow _{9}F^{18} \rightarrow _{8}O^{17} + _{1}H^{1}$$

16 Atomic Structure

It is called (α, p) reaction. Some other nuclear reactions are given as follows.

$$(p, n) \text{ reaction} \Rightarrow {}_{1}H^{1} + {}_{5}B^{11} \rightarrow {}_{6}C^{12} \rightarrow {}_{6}C^{11} + {}_{0}n^{1}$$

$$(p, \alpha) \text{ reaction} \Rightarrow {}_{1}H^{1} + {}_{3}Li^{11} \rightarrow {}_{4}Be^{8} \rightarrow {}_{2}He^{4} + {}_{2}He^{4}$$

$$(p, \gamma) \text{ reaction} \Rightarrow {}_{1}H^{1} + {}_{6}C^{12} \rightarrow {}_{7}N^{13} \rightarrow {}_{7}N^{13} + \gamma$$

$$(n, p) \text{ reaction} \Rightarrow {}_{0}n^{1} + {}_{7}N^{14} \rightarrow {}_{7}N^{15} \rightarrow {}_{6}C^{14} + {}_{1}H^{1}$$

$$(\gamma, n) \text{ reaction} \Rightarrow {}_{\gamma} + {}_{1}H^{2} \rightarrow {}_{1}H^{1} + {}_{0}n^{1}$$

Nuclear Fission and Fusion

Nuclear fission

The process of splitting of a heavy nucleus into two lighter nuclei of comparable masses (after bombardment with a energetic particle) with liberation of energy is called nuclear fission.

The phenomenon of nuclear fission was discovered by scientist Ottohann and F. Strassman and was explained by N. Bohr and J.A. Wheeler on the basis of liquid drop model of nucleus.

(1) Fission reaction of U²³⁵

(i) Nuclear reaction :

$$_{92}U^{235} + _{0}n^{1} \rightarrow _{92}U^{236} \rightarrow _{56}Ba^{141} + _{36}Kr^{92} + 3_{0}n^{1} + Q$$

(ii) The energy released in U^{235} fission is about 200 MeV or 0.8 MeV per nucleon.

(iii) By fission of $_{92}U^{235}$, on an average 2.5 neutrons are liberated. These neutrons are called fast neutrons and their energy is about 2 *MeV* (for each). These fast neutrons can escape from the reaction so as to proceed the chain reaction they are need to slow down.

(iv) Fission of U^{235} occurs by slow neutrons only (of energy about 1eV) or even by thermal neutrons (of energy about 0.025 eV).

(v) 50 kg of U^{235} on fission will release $\approx 4 \times 10^{15} J$ of energy. This is equivalence to 20,000 tones of *TNT* explosion. The nuclear bomb dropped at Hiroshima had this much explosion power.

(vi) The mass of the compound nucleus must be greater than the sum of masses of fission products.

(vii) The $\frac{\text{Binding energy}}{A}$ of compound nucleus must be less than that of the fission products.

(viii) It may be pointed out that it is not necessary that in each fission of uranium, the two fragments $_{56}Ba$ and $_{36}Kr$ are formed but they may be any stable isotopes of middle weight atoms.

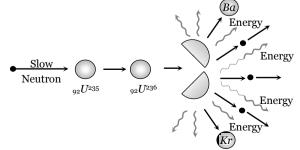
Same other U^{235} fission reactions are

$${}_{92} U^{235} + {}_{0}n^{1} \rightarrow {}_{54} Xe^{140} + {}_{38} Sr^{94} + {}_{0}n^{1}$$
$$\rightarrow {}_{57} La^{148} + {}_{35} Br^{85} + {}_{0}n^{1}$$

 \rightarrow Many more

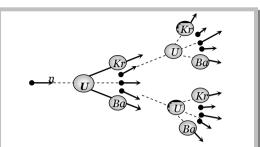
(ix) The neutrons released during the fission process are called prompt neutrons.

(x) Most of energy released appears in the form of kinetic energy of fission fragments.



(2) Chain reaction

In nuclear fission, three neutrons are produced along with the release of large energy. Under favourable conditions, these neutrons can cause further fission of other nuclei, producing large number of neutrons. Thus a chain of nuclear fissions is established which continues until the whole of the uranium is consumed.



In the chain reaction, the number of nuclei undergoing fission increases very fast. So, the energy produced takes a tremendous magnitude very soon.

Difficulties in chain reaction

(i) Absorption of neutrons by U^{238} , the major part in natural uranium is the isotope U^{238} (99.3%), the isotope U^{235} is very little (0.7%). It is found that U^{238} is fissionable with fast neutrons, whereas U^{235} is fissionable with slow neutrons. Due to the large percentage of U^{238} , there is more possibility of collision of neutrons with U^{238} . It is found that the neutrons get slowed on coliding with U^{238} , as a result of it further fission of U^{238} is not possible (Because they are slow and they are absorbed by U^{238}). This stops the chain reaction.

Removal : (i) To sustain chain reaction ${}_{92}U^{235}$ is separated from the ordinary uranium. Uranium so obtained $\left({}_{92}U^{235}\right)$ is known as enriched uranium, which is fissionable with the fast and slow neutrons and hence chain reaction can be sustained.

(ii) If neutrons are slowed down by any method to an energy of about 0.3 eV, then the probability of their absorption by U^{238} becomes very low, while the probability of their fissioning U^{235} becomes high. This job is done by moderators. Which reduce the speed of neutron rapidly graphite and heavy water are the example of moderators.

(iii) Critical size : The neutrons emitted during fission are very fast and they travel a large distance before being slowed down. If the size of the fissionable material is small, the neutrons emitted will escape the fissionable material before they are slowed down. Hence chain reaction cannot be sustained.

Removal : The size of the fissionable material should be large than a critical size.

The chain reaction once started will remain steady, accelerate or retard depending upon, a factor called neutron reproduction factor (k). It is defined as follows.

$$k = \frac{\text{Rate of production of neutrons}}{\text{Rate of loss of neutrons}}$$

 \rightarrow If k = 1, the chain reaction will be steady. The size of the fissionable material used is said to be the critical size and it's mass, the critical mass.

 \rightarrow If k > 1, the chain reaction accelerates, resulting in an explosion. The size of the material in this case is super critical. (Atom bomb)

 \rightarrow If k < 1, the chain reaction gradually comes to a halt. The size of the material used us said to be sub-critical.

Types of chain reaction : Chain reactions are of following two types

Controlled chain reaction	Uncontrolled chain reaction
Controlled by artificial method	No control over this type of nuclear reaction
All neurons are absorbed except one	More than one neutron takes part into reaction
It's rate is slow	Fast rate

18 Atomic Structure

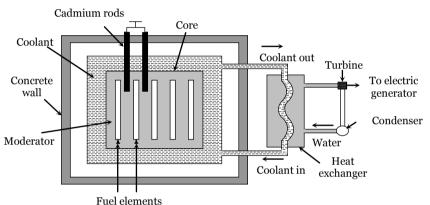
Reproduction factor $k = 1$	Reproduction factor $k > 1$
Energy liberated in this type of reaction is always less than explosive energy	A large amount of energy is liberated in this type of reaction
Chain reaction is the principle of nuclear reactors	Uncontrolled chain reaction is the principle of atom bomb.

 \rightarrow te : \Box The energy released in the explosion of an atom bomb is equal to the energy released by 2000

tonn of TNT and the temperature at the place of explosion is of the order of 107 °C.

Nuclear Reactor

A nuclear reactor is a device in which nuclear fission can be carried out through a sustained and a controlled chain reaction. It is also called an atomic pile. It is thus a source of controlled energy which is utilised for many useful purposes.



(1) Parts of nuclear reactor

(i) **Fissionable material (Fuel) :** The fissionable material used in the reactor is called the fuel of the reactor. Uranium isotope (U^{235}) Thorium isotope (Th^{232}) and Plutonium isotopes (Pu^{239} , Pu^{240} and Pu^{241}) are the most commonly used fuels in the reactor.

(ii) **Moderator** : Moderator is used to slow down the fast moving neutrons. Most commonly used moderators are graphite and heavy water (D_2O).

(iii) **Control Material :** Control material is used to control the chain reaction and to maintain a stable rate of reaction. This material controls the number of neutrons available for the fission. For example, cadmium rods are inserted into the core of the reactor because they can absorb the neutrons. The neutrons available for fission are controlled by moving the cadmium rods in or out of the core of the reactor.

(iv) **Coolant :** Coolant is a cooling material which removes the heat generated due to fission in the reactor. Commonly used coolants are water, CO_2 nitrogen *etc*.

(v) **Protective shield :** A protective shield in the form a concrete thick wall surrounds the core of the reactor to save the persons working around the reactor from the hazardous radiations.

Note : \Box It may be noted that Plutonium is the best fuel as compared to other fissionable material. It is

because fission in Plutonium can be initiated by both slow and fast neutrons. Moreover it can be obtained from U^{238} .

□ Nuclear reactor is firstly devised by fermi. □ Apsara was the first Indian nuclear reactor.

(2) Uses of nuclear reactor

(i) In electric power generation.

(ii) To produce radioactive isotopes for their use in medical science, agriculture and industry.

(iii) In manufacturing of PU^{239} which is used in atom bomb.

(iv) They are used to produce neutron beam of high intensity which is used in the treatment of cancer and nuclear research.

Note : A type of reactor that can produce more fissile fuel than it consumes is the breeder reactor.

Nuclear fusion

In nuclear fusion two or more than two lighter nuclei combine to form a single heavy nucleus. The mass of single nucleus so formed is less than the sum of the masses of parent nuclei. This difference in mass results in the release of tremendous amount of energy

 ${}_{1}H^{2} + {}_{1}H^{2} \rightarrow {}_{1}H^{3} + {}_{1}H^{1} + 4 MeV$ ${}_{1}H^{3} + {}_{1}H^{2} \rightarrow {}_{2}He^{4} + {}_{0}n^{1} + 17.6 MeV$ ${}_{1}H^{2} + {}_{1}H^{2} \rightarrow {}_{2}He^{4} + 24 MeV$

or

For fusion high pressure ($\approx 10^6 \text{ atm}$) and high temperature (of the order of 10^7 K to 10^8 K) is required and so the reaction is called thermonuclear reaction.

Fusion energy is greater then fission energy fission of one uranium atom releases about 200 *MeV* of energy. But the fusion of a deutron $(_1H^2)$ and triton $(_1H^3)$ releases about 17.6 *MeV* of energy. However the energy released per nucleon in fission is about 0.85 *MeV* but that in fusion is 4.4 *MeV*. So for the same mass of the fuel, the energy released in fusion is much larger than in fission.

Plasma : The temperature of the order of $10^8 K$ required for thermonuclear reactions leads to the complete ionisation of the atom of light elements. The combination of base nuclei and electron cloud is called plasma. The enormous gravitational field of the sun confines the plasma in the interior of the sun.

The main problem to carryout nuclear fusion in the laboratory is to contain the plasma at a temperature of $10^8 K$. No solid container can tolerate this much temperature. If this problem of containing plasma is solved, then the large quantity of deuterium present in sea water would be able to serve as in-exhaustible source of energy.

Note : **D** To achieve fusion in laboratory a device is used to confine the plasma, called **Tokamak**.

<u>Stellar Energy</u>

Stellar energy is the energy obtained continuously from the sun and the stars. Sun radiates energy at the rate of about 10²⁶ *joules* per *second*.

Scientist Hans Bethe suggested that the fusion of hydrogen to form helium (thermo nuclear reaction) is continuously taking place in the sun (or in the other stars) and it is the source of sun's (star's) energy. The stellar energy is explained by two cycles

Proton-proton cycle	Carbon-nitrogen cycle
$_{1}H^{1} + _{1}H^{1} \rightarrow _{1}H^{2} + _{1}e^{0} + Q_{1}$	$_{1}H^{1} + _{6}C^{12} \rightarrow _{7}N^{13} + Q_{1}$
$H^2 + {}_1H^1 \rightarrow {}_2He^3 + Q_2$	$_{7}N^{13} \rightarrow _{6}C^{13} + _{+1}e^{0}$
$_{2}He^{3} + _{2}He^{3} \rightarrow _{2}He^{4} + 2_{1}H^{1} + Q_{3}$	$_{1}H^{1} + _{6}C^{13} \rightarrow _{7}N^{14} + Q_{2}$
${1}H^{1} \rightarrow_{2}He^{4} + 2_{+1}e^{0} + 2\gamma + 26.7 MeV$	$_{1}H^{1} +_{7} N^{14} \rightarrow _{8}O^{15} + Q_{3}$
	$_{8}O^{15} \rightarrow _{7}N^{15} + _{1}e^{0} + Q_{4}$
	$_{1}H^{1} + _{7}N^{15} \rightarrow _{6}C^{12} + _{2}He^{4}$
	$4_{1}H^{1} \rightarrow {}_{2}He^{4} + 2_{1}e^{0} + 24.7 MeV$

About 90% of the mass of the sun consists of hydrogen and helium.

Nuclear Bomb Based on uncontrolled nuclear reactions.

Atom bomb	Hydrogen bomb	
Based on fission process it involves the fission of U^{235}	Based on fusion process. Mixture of deutron and tritium is used in it	
In this critical size is important	There is no limit to critical size	
Explosion is possible at normal temperature and pressure	High temperature and pressure are required	
Less energy is released compared to hydrogen bomb	More energy is released as compared to atom bomb so it is more dangerous than atom bomb	

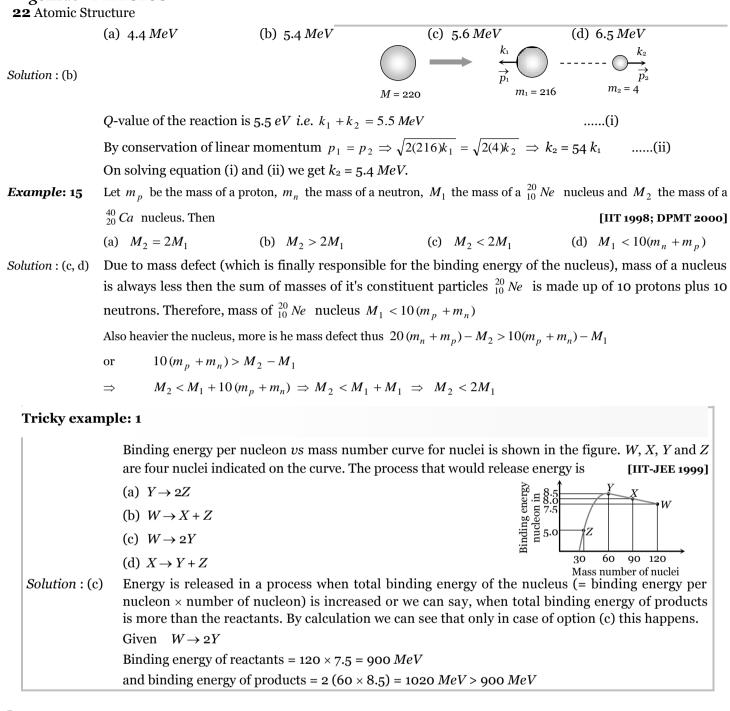
Concepts

A test tube full of base nuclei will weight heavier than the earth.

genius PHYSICS 20 Atomic Structure

ato Tf ti	m.			on is the nucleus of hydrogen cses are m_1 and m_2 then atomic		
Examples	I					
Example: 1	A heavy nucleus at re of radii of the fragme		ts which fly off with veloc	ities in the ratio 8 : 1. The ratio		
Solution : (a)	(a) 1:2	(b) 1:4 v_1 By conservation	(c) $4:1$ of momentum $m_1v_1 = m_2v_1$	(d) 2:1		
		$\Rightarrow \frac{v_1}{v_2} = \frac{8}{1} = \frac{m_2}{m_1}$ $v_2 \qquad \text{Also from } r \propto A^1$	(i) ^{/3} $\Rightarrow \frac{r_1}{r_2} = \left(\frac{A_1}{A_2}\right)^{1/3} = \left(\frac{1}{8}\right)^{1/3}$	$^{3} = \frac{1}{2}$		
Example: 2	The ratio of radii of n	nuclei ${}^{27}_{13}Al$ and ${}^{125}_{52}Te$ is appr		- [J & K CET 2000]		
	(a) 6:10	(b) 13:52	(c) 40:177	(d) 14:7		
Solution : (a)	By using $r \propto A^{1/3} \Rightarrow$	$\frac{r_1}{r_2} = \left(\frac{A_1}{A_2}\right)^{1/3} = \left(\frac{27}{125}\right)^{1/3} = \frac{8}{5}$	$\frac{3}{5} = \frac{6}{10}$			
Example: 3	If Avogadro's numbe respectively	er is 6×10^{23} then the numb	per of protons, neutrons a	and electrons in 14 g of ${}_6C^{14}$ are		
	(a) $36 \times 10^{23}, 48 \times 10^{23}$			(b) $36 \times 10^{23}, 36 \times 10^{23}, 36 \times 10^{21}$		
	(c) $48 \times 10^{23}, 36 \times 10^{23}$		(d) $48 \times 10^{23}, 48 \times 10^{2$			
<i>Solution</i> : (a)	gm of ${}_6C^{14}$ contains	s 6 × 10 ²³ atoms, therefore t	he numbers of protons, n	re 6, 8 and 6 respectively. As 14 eutrons and electrons in 14 gn 23 , $6 \times 6 \times 10^{23} = 36 \times 10^{23}$.		
Example: 4	-	h each other. The electrostat (b) 7.88 <i>MeV</i>				
Solution : (c)	Radius of each nucle	us $R = R_0(A)^{1/3} = 1.2(64)^{1/3}$	= 4.8 <i>fm</i>			
	Distance between two	o nuclei (r) = 2 R				
	So potential energy &	$U = \frac{k \cdot q^2}{r} = \frac{9 \times 10^9 \times (1.6 \times 10^{-15})}{2 \times 4.8 \times 10^{-15}}$	$\frac{10^{-19} \times 29)^2}{\langle 1.6 \times 10^{-19}} = 126.15 MeV$	<i>'</i> .		
Example: 5				o energy. How much energy is		
		U^{235} undergoes fission		C/PET 1998; BHU 2001; BVP 2003		
	(a) $9 \times 10^{10} J$	(b) $9 \times 10^{11} J$	(c) $9 \times 10^{12} J$	(d) $9 \times 10^{13} J$		
Solution : (d)	By using $E = \Delta m \cdot c^2$	$\Rightarrow E = \left(\frac{0.1}{100} \times 1\right) (3 \times 10^8)^2 =$	$=9\times10^{13}J$			
Example: 6	1 g of hydrogen is cor	nverted into 0.993 <i>g</i> of heliu		ction. The energy released is EAMCET (Med.) 1995; CPMT 1999		
	(a) $63 \times 10^7 J$	(b) $63 \times 10^{10} J$	(c) $63 \times 10^{14} J$	(d) $63 \times 10^{20} J$		
<i>Solution</i> : (b)	$\Delta m = 1 - 0.993 = 0.0$ $\therefore E = \Delta mc^2 = 0.007$	$1007 \ gm$ × $10^{-3} \times (3 \times 10^8)^2 = 63 \times 10^{-1}$	• <i>J</i>			

Example: 7	respectively. If two deuter	ron nuclei react to form a si	ngle helium nucleus, th	
	(a) 13.9 <i>MeV</i>	(b) 26.9 <i>MeV</i>	(c) 23.6 <i>MeV</i>	Г 2001; СРМТ 2001; АІЕЕЕ 2004] (d) 19.2 <i>MeV</i>
Solution : (c)	$_1H^2 + _1H^2 \rightarrow _2He^4 + Q$			
	Total binding energy of h	elium nucleus = $4 \times 7 = 28$ l	MeV	
	0 00	ach deutron = $2 \times 1.1 = 2.2$ Å		
	Hence energy released = :			
Example: 8	The masses of neutron a	and proton are 1.0087 <i>ami</i> a helium nucleus (alpha p	articles) of mass 4.001	pectively. If the neutrons and 5 <i>amu.</i> The binding energy of 1986; MP PMT 1995; CBSE 2003]
	(a) 28.4 <i>MeV</i>	(b) 20.8 <i>MeV</i>	(c) 27.3 <i>MeV</i>	(d) 14.2 <i>MeV</i>
Solution : (a)	Helium nucleus consist o	f two neutrons and two prot	ons.	
	So binding energy $E = \Delta n$	$n amu = \Delta m \times 931 MeV$		
	$\Rightarrow E = (2 \times m_p + 2m_n - M$	ſ) × 931 MeV = (2 × 1.0073 +	- 2 × 1.0087 – 4.0015) ×	3931 = 28.4 MeV
Example: 9	-	furnace can deliver 300 <i>l</i> MeV. The number of uran		sed due to fission of each of r hour will be
	(a) 5×10^{15}	(b) 10×10^{20}		
Solution : (c)	By using $P = \frac{W}{t} = \frac{n \times E}{t}$	where $n =$ Number of uran	nium atom fissioned ar	nd E = Energy released due to
	each fission so 300×10^{-10}	${}^{6} = \frac{n \times 170 \times 10^{6} \times 1.6 \times 10^{-19}}{3600}$	$n \Rightarrow n = 40 \times 10^{21}$	
Example: 10	The binding energy per required to remove a neu		7 and that of O^{17} is 7.7	5 <i>MeV</i> . The energy (in <i>MeV</i>) [IIT-JEE 1995]
	(a) 3.52	(b) 3.64	(c) 4.23	(d) 7.86
Solution : (c)	$O^{17} \rightarrow O^{16} + {}_0n^1$			
	\therefore Energy required = Bind	ding of O^{17} – binding energ	$v \text{ of } O^{16} = 17 \times 7.75 - 1$	6 × 7.97 = 4.23 <i>MeV</i>
Example: 11	A gamma ray photon cre	ates an electron-positron p	air. If the rest mass end	ergy of an electron is 0.5 <i>MeV</i> the energy of the gamma ray [MP PMT 1991]
	(a) 0.78 <i>MeV</i>	(b) 1.78 <i>MeV</i>	(c) 1.28 <i>MeV</i>	(d) 0.28 <i>MeV</i>
Solution : (b)	Energy of γ-rays photon =	$= 0.5 + 0.5 + 0.78 = 1.78 Me^{3}$	V	
Example: 12	What is the mass of one C	Curie of <i>U</i> ²³⁴		[MNR 1985]
	(a) $3.7 \times 10^{10} gm$	(b) $2.348 \times 10^{23} gm$	(c) $1.48 \times 10^{-11} gm$	(d) $6.25 \times 10^{-34} gm$
Solution : (c)	1 curie = 3.71×10^{10} disint	tegration/ <i>sec</i> and mass of 6	$.02 \times 10^{23}$ atoms of U^{23}	$^{4} = 234 \ gm$
		ms = $\frac{234 \times 3.71 \times 10^{10}}{6.02 \times 10^{23}} = 1.4$		-
Example: 13	In the nuclear fusion read	ction ${}^{2}_{\cdot}H + {}^{3}_{\cdot}H \rightarrow {}^{4}_{2}He + n$	given that the repulsive	potential energy between the
		J, the temperature at which		eated to initiate the reaction is [AIEEE 2003]
Solution : (a)	(a) 10 ⁹ K Kinetic energy of molecul	(b) $10^7 K$ es of a gas at a temperature	(c) $10^5 K$ T is $2/2 kT$	(d) $10^3 K$
ωαιώτι (α)		$\frac{3}{2}kT = 7.7 \times 10^{-14} J \implies T$		
Example: 14		nber 220 initially at rest em		e <i>Q</i> value of the reaction is 5.5 [IIT-JEE (Screening) 2003]



Radioactivity.

The phenomenon of spontaneous emission of radiatons by heavy elements is called radioactivity. The elements which shows this phenomenon are called radioactive elements.

(1) Radioactivity was discovered by Henery Becquerel in uranium salt in the year 1896.

(2) After the discovery of radioactivity in uranium, Piere Curie and Madame Curie discovered a new radioactive element called radium (which is 10⁶ times more radioactive than uranium)

(3) Some examples of radio active substances are : Uranium, Radium, Thorium, Polonium, Neptunium etc.

(4) Radioactivity of a sample cannot be controlled by any physical (pressure, temperature, electric or magnetic field) or chemical changes.

(5) All the elements with atomic number (Z) > 82 are naturally radioactive.

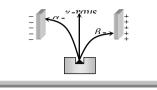
(6) The conversion of lighter elements into radioactive elements by the bombardment of fast moving particles is called artificial or induced radioactivity.

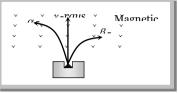
(7) Radioactivity is a nuclear event and not atomic. Hence electronic configuration of atom don't have any relationship with radioactivity.

Nuclear radiatons

genius PHYSICS Atomic structure 23

According to Rutherford's experiment when a sample of radioactive substance is put in a lead box and allow the emission of radiation through a small hole only. When the radiation enters into the external electric field, they splits into three parts





(i) Radiations which deflects towards negative plate are called α -rays (stream of positively charged particles)

(ii) Radiations which deflects towards positive plate are called β particles (stream of negatively charged particles)

(iii) Radiations which are undeflected called *γ-rays*. (E.M. waves or photons)

Note : **D** Exactly same results were obtained when these radiations were subjected to magnetic field.

- □ No radioactive substance emits both α and β particles simultaneously. Also γ -rays are emitted after the emission of α or β -particles.
- \square β -particles are not orbital electrons they come from nucleus. The neutron in the nucleus decays into proton and an electron. This electron is emitted out of the nucleus in the form of β -rays.

Features	<i>a</i> - particles	β - particles	γ- rays	
1. Identity	Helium nucleus or doubly ionised helium atom (₂ <i>He</i> ⁴)	Fast movingelectron $(-\beta^0 \text{ or } \beta^-)$	Photons (E.M. waves)	
2. Charge	+ 2e	- e	Zero	
3. Mass 4 m_p (m_p = mass of proton = 1.87 × 10 ⁻²⁷	$4 m_p$	m _e	Massless	
4. Speed	$\approx 10^7 m/s$	1% to 99% of speed of light	Speed of light	
5. Range of kinetic energy	4 MeV to 9 MeV	All possible values between a minimum certain value to 1.2 <i>MeV</i>	Between a minimum value to 2.23 <i>MeV</i>	
6. Penetration power (γ , β ,	1	100	10,000	
α)	(Stopped by a paper)	(100 times of α)	(100 times of β upto 30 <i>cm</i> of iron (or <i>Pb</i>) sheet	
7. Ionisation power ($\alpha > \beta > \gamma$)	10,000	100	1	
8. Effect of electric or magnetic field	Deflected	Deflected	Not deflected	
9. Energy spectrum	Line and discrete	Continuous	Line and discrete	
10. Mutual interaction with matter	Produces heat	Produces heat	Produces, photo-electric effect, Compton effect, pair production	
11. Equation of decay	$_{Z}X^{A} \xrightarrow{\alpha-decay} \rightarrow$	$_{Z}X^{A} \rightarrow _{Z+1}Y^{A} + _{-1}e^{0} + \overline{\nu}$	$_{z}X^{A} \rightarrow _{z}X^{a} + \gamma$	
	$_{Z-2}Y^{A-4} + _{2}He^{4}$	$_{Z}X^{A} \xrightarrow{n_{\beta}} _{Z'}X^{A}$		

Properties of α , β and γ -rays

24 Atomic Structure

$_{Z} X^{A} \xrightarrow{n_{\alpha}} _{Z'} Y^{A'}$	$\Rightarrow n_{\beta} = (2n_{\alpha} - Z + Z')$	
$\Rightarrow n_{\alpha} = \frac{A'-A}{4}$		

Radioactive Disintegration

(1) Law of radioactive disintegration

According to Rutherford and Soddy law for radioactive decay is as follows.

"At any instant the rate of decay of radioactive atoms is proportional to the number of atoms present at that instant" an 1 . 7

i.e.
$$-\frac{dN}{dt} \propto N \implies \frac{dN}{dt} = -\lambda N$$
. It can be proved that $N = N_0 e^{-\lambda t}$

This equation can also be written in terms of mass *i.e.* $M = M_0 e^{-\lambda_t}$

where N = Number of atoms remains undecayed after time t, $N_0 =$ Number of atoms present initially (i.e. at t = 0), M =Mass of radioactive nuclei at time t, M_0 = Mass of radioactive nuclei at time t = 0, $N_0 - N$ = Number of disintegrated nucleus in time t

 $\frac{dN}{dl}$ = rate of decay, λ = Decay constant or disintegration constant or radioactivity constant or Rutherford Soddy's

constant or the probability of decay per unit time of a nucleus.

Note : \Box λ depends only on the nature of substance. It is independent of time and any physical or chemical changes.

$$N_{o}$$

$$N \uparrow$$

$$N = N_{o}e^{-\lambda_{t}}$$

(2) Activity

It is defined as the rate of disintegration (or count rate) of the substance (or the number of atoms of any material

decaying per second) *i.e.* $A = -\frac{dN}{dt} = \lambda N = \lambda N_0 e^{-\lambda t} = A_0 e^{-\lambda t}$ where A_0 = Activity of t = 0, A = Activity after time t

Units of activity (Radioactivity)

It's units are *Becqueral* (*Bq*), Curie (*Ci*) and Rutherford (*Rd*)

1 *Becquerel* = 1 *disintegration/sec*, $1 Rutherford = 10^{6} dis/sec,$ $1 Curie = 3.7 \times 10^{11} dis/sec$

Note : 🗆 Activity per qm of a substance is known as specific activity. The specific activity of 1 qm of radium – 226 is 1 Curie.

1 millicurie = 37 Rutherford

The activity of a radioactive substance decreases as the number of undecayed nuclei decreases with time.

$$\Box \quad \text{Activity} \propto \frac{1}{\text{Half life}}$$

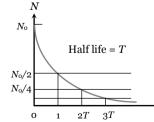
(3) Half life $(T_{1/2})$

Time interval in which the mass of a radioactive substance or the number of it's atom reduces to half of it's initial value is called the half life of the substance.

e. if
$$N = \frac{N_0}{2}$$
 then $t = T_{1/2}$

Hence from $N = N_0 e^{-\lambda t}$

$$\frac{N_0}{2} = N_0 e^{-\lambda (T_{1/2})} \implies T_{1/2} = \frac{\log_e 2}{\lambda} = \frac{0.693}{\lambda}$$



Time (t)	Number of undecayed atoms (<i>N</i>) (<i>N</i> _o = Number of initial atoms)	Remaining fraction of active atoms (N/N_0) probability of survival	Fraction of atoms decayed $(N_0 - N) / N_0$ probability of decay
<i>t</i> = 0	No	1 (100%)	0
$t = T_{1/2}$	$\frac{N_0}{2}$	$\frac{1}{2}$ (50%)	$\frac{1}{2}$ (50%)

$t = 2(T_{1/2})$	$\frac{1}{2} \times \frac{N_0}{2} = \frac{N_0}{(2)^2}$	$\frac{1}{4}$ (25%)	$\frac{3}{4}$ (75%)
$t=3(T_{1/2})$	$\frac{1}{2} \times \frac{N_0}{(2)} = \frac{N_0}{(2)^3}$	$\frac{1}{8}$ (12.5%)	$\frac{7}{8}$ (87.5%)
$t = 10 (T_{1/2})$	$\frac{N_0}{(2)^{10}}$	$\left(\frac{1}{2}\right)^{10} \approx 0.1\%$	≈ 99.9%
$t=n\ (N_{1/2})$	$\frac{N}{(2)^2}$	$\left(\frac{1}{2}\right)^n$	$\left\{1-\left(\frac{1}{2}\right)^n\right\}$

Useful relation

After *n* half-lives, number of undecayed atoms $N = N_0 \left(\frac{1}{2}\right)^n = N_0 \left(\frac{1}{2}\right)^{t/T_{1/2}}$

(4) Mean (or average) life (7)

The time for which a radioactive material remains active is defined as mean (average) life of that material.

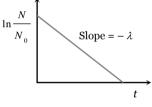
Other definitions

(i) It is defined as the sum of lives of all atoms divided by the total number of atoms

i.e.
$$\tau = \frac{\text{Sum of the lives of all the atoms}}{\text{Total number of atoms}} = \frac{1}{\lambda}$$

ii) From $N = N_0 e^{-\lambda t} \Rightarrow \frac{\ln \frac{N}{N_0}}{N_0} = -\lambda$ slope of the line shown in the graph

(ii) From
$$N = N_0 e^{-t} \Rightarrow \frac{1}{t} = -\lambda$$
 slope of the line shown in the graph



i.e. the magnitude of inverse of slope of $\ln \frac{N}{N_0}$ vs t curve is known as mean life (τ).

(iii) From
$$N = N_0 e^{-\lambda t}$$

If
$$t = \frac{1}{\lambda} = \tau \implies N = N_0 e^{-1} = N_0 \left(\frac{1}{e}\right) = 0.37 N_0 = 37\%$$
 of N_0 .

i.e. mean life is the time interval in which number of undecayed atoms (*N*) becomes $\frac{1}{e}$ times or 0.37 times or 37% of original number of atoms.

It is the time in which number of decayed atoms $(N_0 - N)$ becomes $\left(1 - \frac{1}{e}\right)$ times or 0.63 times or 63% of original

number of atoms.

(iv) From
$$T_{1/2} = \frac{0.693}{\lambda} \Rightarrow \frac{1}{\lambda} = \tau = \frac{1}{0.693} \cdot (t_{1/2}) = 1.44 \ (T_{1/2})$$

i.e. mean life is about 44% more than that of half life. Which gives us $\tau > T_{(1/2)}$

Note : **D** Half life and mean life of a substance doesn't change with time or with pressure, temperature *etc*.

Radioactive Series

If the isotope that results from a radioactive decay is itself radioactive then it will also decay and so on.

The sequence of decays is known as radioactive decay series. Most of the radio-nuclides found in nature are members of four radioactive series. These are as follows

Mass number	Series (Nature)	Parent	Stable a product	Ind	Integer n	Number particles	of	lost
4 <i>n</i>	Thorium (natural)	$_{90}$ Th 232	$_{82} Pb^{208}$		52	α = 6, β = 4		
4 <i>n</i> + 1	Neptunium (Artificial)	₉₃ Np ²³⁷	₈₃ Bi ²⁰⁹		52	α = 8, β = 5		

26 Atomic Structure

4 <i>n</i> + 2	Uranium (Natural)	$_{92}U^{238}$	$_{82} Pb$ 206	51	$\alpha = 8, \beta = 6$
4 <i>n</i> + 3	Actinium (Natural)	₈₉ Ac ²²⁷	$_{82} Pb$ 207	51	α = 7, β = 4

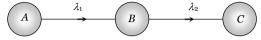
Note : 🗆

The 4n + 1 series starts from $_{94}PU^{241}$ but commonly known as neptunium series because neptunium is the longest lived member of the series.

 \Box The 4*n* + 3 series actually starts from $_{02}U^{235}$.

Successive Disintegration and Radioactive Equilibrium

Suppose a radioactive element A disintegrates to form another radioactive element B which intern disintegrates to still another element C; such decays are called successive disintegration.



Rate of disintegration of $A = \frac{dN_1}{dt} = -\lambda_1 N_1$ (which is also the rate of formation of *B*)

Rate of disintegration of $B = \frac{dN_2}{dt} = -\lambda_2 N_2$

 \therefore Net rate of formation of B = Rate of disintegration of A – Rate of disintegration of B

$$=\lambda_1 N_1 - \lambda_2 N_2$$

Equilibrium

In radioactive equilibrium, the rate of decay of any radioactive product is just equal to it's rate of production from the previous member.

i.e.

$$\lambda_1 N_1 = \lambda_2 N_2 \qquad \qquad \Rightarrow \qquad \frac{\lambda_1}{\lambda_2} = \frac{N_2}{N_2} = \frac{\tau_2}{\tau_1} = \frac{(T_{1/2})}{(T_{1/2})_1}$$

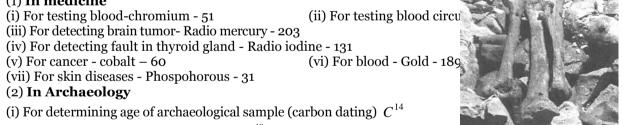
Note

In successive disintegration if N_0 is the initial number of nuclei of A at t = 0 then number of nuclei

of product *B* at time *t* is given by $N_2 = \frac{\lambda_1 N_0}{(\lambda_2 - \lambda_1)} (e^{-\lambda_1 t} - e^{-\lambda_2 t})$ where $\lambda_1 \lambda_2$ - decay constant of *A* and *B*.

Uses of radioactive isotopes

(1) In medicine



(ii) For determining age of meteorites - K^{40}

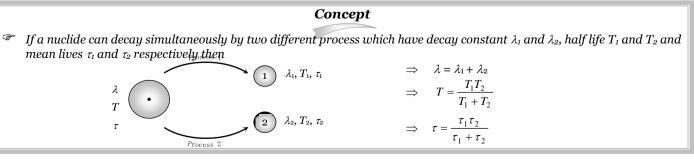
(iii) For determining age of earth-Lead isotopes

(3) In agriculture

(i) For protecting potato crop from earthworm- CO^{60} (iii) As fertilizers - P^{32} (ii) For artificial rains - AqI (4) As tracers - (Tracer) : Very small quantity of radioisotopes present in a mixture is known as tracer (i) Tracer technique is used for studying biochemical reaction in tracer and animals.

(5) In industries

(i) For detecting leakage in oil or water pipe lines (ii) For determining the age of planets.



When $_{90}Th^{228}$ transforms to $_{83}Bi^{212}$, then the number of the emitted α -and β -particles is, respectively **Example: 16** [MP PET 2002]

(a) 8α , 7β (b) 4α , 7β (c) $4\alpha, 4\beta$ (d) 4α , 1β

Solution : (d)	$_{Z=90} Th^{A=228} \rightarrow _{Z'=83} Bi^{A'=212}$
	Number of α -particles emitted $n_{\alpha} = \frac{A - A'}{4} = \frac{228 - 212}{4} = 4$
	Number of β -particles emitted $n_{\beta} = 2n_{\alpha} - Z + Z' = 2 \times 4 - 90 + 83 = 1.$
Example: 17	A radioactive substance decays to 1/16 th of its initial activity in 40 days. The half-life of the radioactive substance expressed in days is (a) 2.5 (b) 5 (c) 10 (d) 20
Solution : (c)	By using $N = N_0 \left(\frac{1}{2}\right)^{t/T_{1/2}} \Rightarrow \frac{N}{N_0} = \frac{1}{16} = \left(\frac{1}{2}\right)^{40/T_{1/2}} \Rightarrow T_{1/2} = 10$ days.
Example: 18	A sample of radioactive element has a mass of 10 gm at an instant $t = 0$. The approximate mass of this element in the sample after two mean lives is [CBSE PMT 2003] (a) 2.50 gm (b) 3.70 gm (c) 6.30 gm (d) 1.35 gm
Solution : (d)	By using $M = M_0 e^{-\lambda t} \implies M = 10 e^{-\lambda(2\tau)} = 10 e^{-\lambda\left(\frac{2}{\lambda}\right)} = 10 \left(\frac{1}{e}\right)^2 = 1.359 \ gm$
Example: 19	The half-life of ²¹⁵ At is 100 μ s. The time taken for the radioactivity of a sample of ²¹⁵ At to decay to 1/16 th of its initial value is (a) 400 μ s (b) 6.3 μ s (c) 40 μ s (d) 300 μ s
Solution : (a)	By using $N = N_0 \left(\frac{1}{2}\right)^n \Rightarrow \frac{N}{N_0} = \left(\frac{1}{2}\right)^{t/T_{1/2}} \Rightarrow \frac{1}{16} = \left(\frac{1}{2}\right)^{t/100} \Rightarrow t = 400 \ \mu sec.$
Example: 20	The mean lives of a radioactive substance for α and β emissions are 1620 years and 405 years respectively.After how much time will the activity be reduced to one fourth[RPET 1999](a) 405 year(b) 1620 year(c) 449 year(d) None of these
Solution : (c)	$\lambda_{\alpha} = \frac{1}{1620}$ per year and $\lambda_{\beta} = \frac{1}{405}$ per year and it is given that the fraction of the remained activity $\frac{A}{A_0} = \frac{1}{4}$
	Total decay constant $\lambda = \lambda_{\alpha} + \lambda_{\beta} = \frac{1}{1620} + \frac{1}{405} = \frac{1}{324}$ per year
	We know that $A = A_0 e^{-\lambda t} \Rightarrow t = \frac{1}{\lambda} \log_e \frac{A_0}{A} \Rightarrow t = \frac{1}{\lambda} \log_e 4 = \frac{2}{\lambda} \log_e 2 = 324 \times 2 \times 0.693 = 449$ years.
Example: 21	At any instant the ratio of the amount of radioactive substances is $2 : 1$. If their half lives be respectively 12 and 16 hours, then after two days, what will be the ratio of the substances (a) $1:1$ (b) $2:1$ (c) $1:2$ (d) $1:4$
Solution : (a)	By using $N = N_0 \left(\frac{1}{2}\right)^n \implies \frac{N_1}{N_2} = \frac{(N_0)_1}{(N_0)_2} \times \frac{(1/2)^{n_1}}{(1/2)^{n_2}} = \frac{2}{1} \times \frac{\left(\frac{1}{2}\right)^{\frac{2\times 24}{12}}}{\left(\frac{1}{2}\right)^{\frac{2\times 24}{16}}} = \frac{1}{1}$
Example: 22	From a newly formed radioactive substance (Half-life 2 <i>hours</i>), the intensity of radiation is 64 times the permissible safe level. The minimum time after which work can be done safely from this source is [IIT 1983; SCRA 1996]
	(a) 6 hours (b) 12 hours (c) 24 hours (d) 128 hours
Solution : (b)	By using $A = A_0 \left(\frac{1}{2}\right)^n \implies \frac{A}{A_0} = \frac{1}{64} = \left(\frac{1}{2}\right)^0 = \left(\frac{1}{2}\right)^n \implies n = 6$
	$\Rightarrow \frac{t}{T_{1/2}} = 6 \Rightarrow t = 6 \times 2 = 12$ hours.
Example: 23	nucleus of mass number A , originally at rest, emits an α -particle with speed v . The daughter nucleus recoils with a speed [DCE 2000; AIIMS 2004]
Solution : (c)	(a) $2v/(A+4)$ (b) $4v/(A+4)$ (c) $4v/(A-4)$ (d) $2v/(A-4)$ $a \longrightarrow v' + a \longrightarrow v + a \longrightarrow v$

Rest

28 Atomic Structure

According to conservation of momentum $4v = (A - 4)v' \implies v' = \frac{4v}{A - 4}$ The counting rate observed from a radioactive source at t = 0 second was 1600 counts per second and Example: 24 at t = 8 seconds it was 100 counts per second. The counting rate observed as counts per second at t = 1006 seconds will be [MP PET 1996: UPSEAT 2000] (a) 400 (b) 300 (c) 200 (d) By using $A = A_0 \left(\frac{1}{2}\right)^n \Rightarrow 100 = 1600 \left(\frac{1}{2}\right)^{8/T_{1/2}} \Rightarrow \frac{1}{16} = \left(\frac{1}{2}\right)^{8/T_{1/2}} \Rightarrow T_{1/2} = 2 \sec^{-1}{16}$ (d) 150 Solution : (c) Again by using the same relation the count rate at t = 6 sec will be $A = 1600 \left(\frac{1}{2}\right)^{6/2} = 200$. The kinetic energy of a neutron beam is 0.0837 eV. The half-life of neutrons is 693s and the mass of Example: 25 neutrons is 1.675×10^{-27} kg. The fraction of decay in travelling a distance of 40m will be (a) 10^{-3} (c) 10^{-5} (d) 10^{-6} (a) 10^{-10} $v = \sqrt{\frac{2E}{m}} = \sqrt{\frac{2 \times 0.0837 \times 1.6 \times 10^{-19}}{1.675 \times 10^{-27}}} = 4 \times 10^3 \, m/sec$ Solution : (c) \therefore Time taken by neutrons to travel a distance of 40 m $\Delta t' = \frac{40}{4 \times 10^3} = 10^{-2} sec$ $\therefore \quad \frac{dN}{dt} = \lambda N \implies \frac{dN}{N} = \lambda dt$ \therefore Fraction of neutrons decayed in $\Delta t \sec in \frac{\Delta N}{N} = \lambda \Delta t = \frac{0.693}{T} \Delta t = \frac{0.693}{693} \times 10^{-2} = 10^{-5}$ The fraction of atoms of radioactive element that decays in 6 days is 7/8. The fraction that decays in 10 days Example: 26 will be (a) 77/80 (b) 71/80 By using $N = N_0 \left(\frac{1}{2}\right)^{t/T_{1/2}} \Rightarrow t = \frac{T_{1/2} \log_e \left(\frac{N_0}{N}\right)}{\log_e(2)} \Rightarrow t \propto \log_e \frac{N_0}{N} \Rightarrow \frac{t_1}{t_2} = \frac{\left(\log_e \frac{N_0}{N}\right)_1}{\left(\log_e \frac{N_0}{N}\right)}$ Solution : (c) Hence $\frac{6}{10} = \frac{\log_e(8/1)}{\log_e(N_0/N)} \implies \log_e \frac{N_0}{N} = \frac{10}{6}\log_e(8) = \log_e 32 \implies \frac{N_0}{N} = 32$. So fraction that decays $= 1 - \frac{1}{32} = \frac{31}{32}$. Tricky example: 2 Half-life of a substance is 20 minutes. What is the time between 33% decay and 67% decay [AIIMS 2006 (b) 20 minutes (a) 40 minutes (c) 30 minutes (d) 25 minutes Let N_0 be the number of nuclei at beginning Solution : (b) \therefore Number of undecayed nuclei after 33% decay = 0.67 N_0 and number of undecayed nuclei after 67% of decay = $0.33 N_0$

 \therefore 0.33 $N_0 \approx \frac{0.67 N_0}{2}$ and in the half-life time the number of undecayed nuclei becomes half.

Example				
Example: 1	The ratio of areas with atom is	in the electron orbi	ts for the first excited state	to the ground state for hydrogen
Solution : (a)	(a) 16 : 1 For a hydrogen atom	(b) 18:1	(c) 4:1	(d) 2:1

Radius
$$r \propto n^2 \Rightarrow \frac{n^2}{r_z^2} = \frac{n^2_1}{n_z^2} \Rightarrow \frac{n^2_1}{n_z^2} = \frac{n^2_1}{n_z^2} = \frac{n^2_1}{n_z^2} = \frac{n^2_1}{n_z^2} = \frac{2^4}{n_z^2} = 16 \Rightarrow \frac{A_1}{A_2} = \frac{16}{1}$$

Example: 2 The electric potential between a proton and an electron is given by $V = V_c \ln \frac{r}{c_1}$, where r_c is a constant. Assuming Bohr's model to be applicable, write variation of r_c with n, n being the principal quantum number $U^{12} = V_c \ln \frac{r}{c_1}$. (d) $r_c \propto n$ (e) $r_c \propto n (f)$ $r_c \propto$

photon ejected when the electron jumps n = 3 state to n = 2 state of hydrogen is approximately

genius **PHYSICS 30** Atomic Structure

Solution : (b)	Energy difference betwe	en $n = 2$ and $n = 3;$	$E = K \left(\frac{1}{2^2} - \frac{1}{3^2} \right) = K \left(\frac{1}{4} - \frac{1}{3^2} \right)$	$\left(-\frac{1}{9}\right) = \frac{5}{36}K$ (i)		
	Ionization energy of hyd	rogen atom $n_1 = 1$ a	nd $n_2 = \infty$; $E' = K \left(\frac{1}{1^2} - \frac{1}{\alpha} \right)$	$\left(\frac{1}{2}\right)^{2} = K$ (ii)		
	From equation (i) and (i	i) $E' = \frac{36}{5}E = 7.2E$				
Example: 14	In Bohr model of hydrogen	In Bohr model of hydrogen atom, the ratio of periods of revolution of an electron in $n = 2$ and $n = 1$ orbits is [EAMCET (Engg.) 2000				
	(a) 2:1	(b) 4:1	(c) 8:1	(d) 16:1		
Solution : (c)	According to Bohr mode	l time period of elect	ron $T \propto n^3 \Rightarrow \frac{T_2}{T_1} = \frac{n_2^3}{n_1^3} = \frac{T_2}{n_1^3}$	$\frac{2^3}{1^3} = \frac{8}{1} \implies T_2 = 8T_1.$		
Example: 15	A double charged lithium atom is equivalent to hydrogen whose atomic number is 3. The wavelength of required radiation for emitting electron from first to third Bohr orbit in Li^{++} will be (Ionisation energy of hydrogen atom is 13.6 <i>eV</i>)					
	(a) 182.51\AA	(b) 177.17 Å	(c) 142.25 \mathring{A}	(d) 113.74 $Å$		
Solution : (d)	Energy of a electron in <i>n</i>	th orbit of a hydroge	n like atom is given by			
	$E_n = -13.6 \frac{Z^2}{n^2} eV, \text{ and }$	<i>Z</i> = 3 for <i>Li</i>				
	Required energy for said	l transition				
	$\Delta E = E_3 - E_1 = 13.6Z^2$	$\left(\frac{1}{1^2} - \frac{1}{3^2}\right) = 13.6 \times 3$	$2\left[\frac{8}{9}\right] = 108.8 \ eV = 108.8 \times 1000$	$.6 \times 10^{-19} J$		
	Now using $\Delta E = \frac{hc}{\lambda} \Rightarrow$	$\lambda = \frac{hc}{\Delta E} \Rightarrow \lambda = \frac{6.6 \times 100}{108}$	$\frac{10^{-34} \times 3 \times 10^8}{8 \times 1.6 \times 10^{-19}} = 0.11374 \times 10^{-19}$	$(10^{-7} m \Rightarrow \lambda = 113.74 \text{ Å})$		
Example: 16	The absorption transition between these states will		gy states of hydrogen aton	n are 3. The emission transitions		
	(a) 3	(b) 4	(c) 5	(d) 6		
Solution : (d)	Number of absorption li					
	Hence number of emitte	ed lines $=\frac{n(n-1)}{2}=\frac{4}{2}$	$\frac{(4-1)}{2} = 6$			
Example: 17	The energy levels of a ce	rtain atom for 1st, 2n	d and 3rd levels are E , $4E/3$	3 and 2 <i>E</i> respectively. A photon of the of emissions for transition $2 \rightarrow$		
				[CPMT 1996]		
	(a) $\lambda/3$		(c) $3\lambda/4$	(d) 3λ		
Solution : (d)	For transition $3 \rightarrow 1$,,,,,,,,,,,,,,,,,,,,,,,,,,,,,,,,,,,,,,,	<i>,</i> ,,			
	For transition $2 \rightarrow 1$	$\frac{4E}{3} - E = \frac{hc}{\lambda'} \Rightarrow E =$	$\frac{3hc}{\lambda'}$ (ii)			
	From equation (i) and (ii)					
Example: 18		-	nges from $n = 4$ energy lev om $n = 5$ level to $n = 2$ level	The rel to $n = 2$ level. Which colour of [KCET 1993]		
	(a) Red	(b) Yellow	(c) Green	(d) Violet		
Solution : (d)	In the transition from o So emitted photon would		ergy will be liberated as co	mpared to transition from $4 \rightarrow 2$.		

32 Atomic Structure

A single electron orbits a stationary nucleus of charge +Ze, where Z is a constant. It requires 47.2 eV to Example: 19 excited electron from second Bohr orbit to third Bohr orbit. Find the value of Z[IIT-JEE 1981] (a) 2 (b) 5 (c) 3 (d) 4 Solution : (b) Excitation energy of hydrogen like atom for $n_2 \rightarrow n_1$ $\Delta E = 13.6Z^2 \left(\frac{1}{n^2} - \frac{1}{n^2} \right) eV \implies 47.2 = 13.6Z^2 \left(\frac{1}{2^2} - \frac{1}{3^2} \right) = 13.6 \times \frac{5}{36} Z^2 \implies Z^2 = \frac{47.2 \times 36}{13.6 \times 5} = 24.98 \approx 25$ \Rightarrow Z = 5 The first member of the Paschen series in hydrogen spectrum is of wavelength 18,800 Å. The short Example: 20 wavelength limit of Paschen series is [EAMCET (Med.) 2000] (a) 1215 Å (b) 6560 Å (c) 8225 Å (d) 12850 Å First member of Paschen series mean it's $\lambda_{\text{max}} = \frac{144}{7R}$ Solution : (c) Short wavelength of Paschen series means $\lambda_{\min} = \frac{9}{P}$ Hence $\frac{\lambda_{\text{max}}}{\lambda_{\text{min}}} = \frac{16}{7} \Rightarrow \lambda_{\text{min}} = \frac{7}{16} \times \lambda_{\text{max}} = \frac{7}{16} \times 18,800 = 8225 \text{ Å}$. Ratio of the wavelengths of first line of Lyman series and first line of Balmer series is **Example: 21** [EAMCET (Engg.) 1995; MP PMT 1997] (c) 5:27 (a) 1:3 (b) 27:5 (d) 4:9 For Lyman series $\frac{1}{\lambda_L} = R \left[\frac{1}{1^2} - \frac{1}{2^2} \right] = \frac{3R}{4}$(i) Solution : (c) For Balmer series $\frac{1}{\lambda_{R}} = R \left[\frac{1}{2^{2}} - \frac{1}{3^{2}} \right] = \frac{5R}{36}$(ii) From equation (i) and (ii) $\frac{\lambda_{L_1}}{\lambda_{R}} = \frac{5}{27}$. Example: 22 The third line of Balmer series of an ion equivalent to hydrogen atom has wavelength of 108.5 nm. The ground state energy of an electron of this ion will be [RPET 1997] (a) 3.4 eV (b) 13.6 eV (c) 54.4 eV (d) 122.4 eV Using $\frac{1}{\lambda} = RZ^2 \left(\frac{1}{n^2} - \frac{1}{n^2} \right) \Rightarrow \frac{1}{108.5 \times 10^{-9}} = 1.1 \times 10^7 \times Z^2 \left(\frac{1}{2^2} - \frac{1}{5^2} \right)$ Solution : (c) $\Rightarrow \frac{1}{108.5 \times 10^{-9}} = 1.1 \times 10^7 \times Z^2 \times \frac{21}{100} \Rightarrow Z^2 = \frac{100}{108.5 \times 10^{-9} \times 1.1 \times 10^{-7} \times 21} = 4 \Rightarrow Z = 2$ Now Energy in ground state $E = -13.6Z^2 eV = -13.6 \times 2^2 eV = -54.4 eV$ Hydrogen (*H*), deuterium (*D*), singly ionized helium (He^+) and doubly ionized lithium (Li^{++}) all have one Example: 23 electron around the nucleus. Consider n = 2 to n = 1 transition. The wavelengths of emitted radiations are $\lambda_1, \lambda_2, \lambda_3$ and λ_4 respectively. Then approximately [KCET 1994] (a) $\lambda_1 = \lambda_2 = 4\lambda_3 = 9\lambda_4$ (b) $4\lambda_1 = 2\lambda_2 = 2\lambda_3 = \lambda_4$ (c) $\lambda_1 = 2\lambda_2 = 2\sqrt{2}\lambda_3 = 3\sqrt{2}\lambda_4$ (d) $\lambda_1 = \lambda_2 = 2\lambda_3 = 3\lambda_4$ ($\therefore n_1$ and n_2 are same) Using $\Delta E \propto Z^2$ Solution : (a) $\Rightarrow \frac{hc}{\lambda} \propto Z^2 \Rightarrow \lambda Z^2 = \text{constant} \Rightarrow \lambda_1 Z_1^2 = \lambda_2 Z_2^2 = \lambda_3 Z_3^2 = \lambda_4 Z^4 \Rightarrow \lambda_1 \times 1 = \lambda_2 \times 1^2 = \lambda_3 \times 2^2 = \lambda_4 \times 3^3$ $\Rightarrow \lambda_1 = \lambda_2 = 4\lambda_3 = 9\lambda_4$. Hydrogen atom in its ground state is excited by radiation of wavelength 975 Å. How many lines will be Example: 24 there in the emission spectrum (a) 2 (b) 4 (c) 6 (d) 8

Solution : (c)	Using $\frac{1}{\lambda} = R \left[\frac{1}{n_1^2} - \frac{1}{n_2^2} \right] \Rightarrow$	$\Rightarrow \frac{1}{975 \times 10^{-10}} = 1.097 \times 10^{-10}$	$7\left(\frac{1}{1^2}-\frac{1}{n^2}\right) \Rightarrow n=4$	
	Now number of spectral li	nes $N = \frac{n(n-1)}{2} = \frac{4(4-1)}{2}$	= 6.	
Example: 25	A photon of energy 12.4 <i>eV</i> it is excited. The quantum			lly in the ground state so that
	(a) $n = 1$	(b) $n=3$	(c) $n = 4$	(d) $n = \infty$
Solution : (c)	Let electron absorbing the	e photon energy reaches to	the excited state <i>n</i> . Then	using energy conservation
	$\Rightarrow -\frac{13.6}{n^2} = -13.6 + 12.4 =$	$\Rightarrow -\frac{13.6}{n^2} = -1.2 \Rightarrow n^2 = \frac{1}{2}$	$\frac{13.6}{1.2} = 12 \implies n = 3.46 \simeq 4$	4
Example: 26	The wave number of the hydrogen is $20,397 cm^{-1}$.	0.		rth orbit to second orbit in ion in He^+ is
	(a) 5,099 cm^{-1}	(b) 20,497 cm^{-1}	(c) 40,994 cm^{-1}	(d) 81,998 cm^{-1}
Solution : (d)	Using $\frac{1}{\lambda} = \overline{\nu} = RZ^2 \left(\frac{1}{n_1^2} - \right)$	$\frac{1}{n_2^2} \Biggr) \Rightarrow \overline{\nu} \propto Z^2 \Rightarrow \frac{\overline{\nu}_2}{\overline{\nu}_1} = \Biggl($	$\left(\frac{Z_2}{Z_1}\right)^2 = \left(\frac{Z}{1}\right)^2 = 4 \implies \overline{v}_2$	$= \overline{v} \times 4 = 81588 \ cm^{-1}$.
Example: 27	In an atom, the two electritime taken by them to com		us in circular orbits of ra	dii R and $4R$. the ratio of the
	(a) 1/4	(b) 4/1	(c) 8/1	(d) 1/8
Solution : (d)	Time period $T \propto \frac{n^3}{Z^2}$			
	For a given atom ($Z = constant consta$		2.42	(ii)
	\therefore From equation (i) and (ii) $T \propto R^{3/2} \Rightarrow \frac{T_1}{T_2} = \left(\frac{R_1}{R_2}\right)$	$\left(- \frac{1}{2} \right)^{3/2} = \left(\frac{R}{4R} \right)^{3/2} = \frac{1}{8}.$	
Example: 28	Ionisation energy for hydrogen state	n atom in the ground state is <i>E</i>	. What is the ionisation energ	gy of Li^{++} atom in the 2 nd excited
	(a) <i>E</i>	(b) 3 <i>E</i>	(c) 6 <i>E</i>	(d) 9 <i>E</i>
Solution : (a)	Ionisation energy of atom	in <i>n</i> th state $E_n = \frac{Z^2}{n^2}$		
	For hydrogen atom in grou	und state $(n = 1)$ and $Z = 1$		(i)
	For Li^{++} atom in 2 nd excit	ted state $n = 3$ and $Z = 3$, he	ence $E' = \frac{E_0}{3^2} \times 3^2 = E_0$	(ii)
	From equation (i) and (ii)	E'=E.		
Example: 29	An electron jumps from $n = 4$	to $n = 1$ state in <i>H</i> -atom. The	e recoil momentum of <i>H</i> -ato	om (in eV/C) is
	(a) 12.75	(b) 6.75	(c) 14.45	(d) 0.85
Solution : (a)	The <i>H</i> -atom before the tra	insition was at rest. Theref	ore from conservation of	momentum
	Photon momentum		momentum	of <i>H</i> -atom or
	$P_{recoil} = \frac{hv}{c} = \frac{E_4 - E_1}{c} = \frac{-1}{c}$	$\frac{0.85eV - (-13.6eV)}{c} = 12.75$	$\frac{eV}{c}$	
Example: 30	If elements with principal elements would be	l quantum number $n > 4$	were not allowed in nat	ture, the number of possible
	[IIT-JEE 1983; CB	BSE PMT 1991, 93; MP PET 19	999; RPET 1993, 2001; RPM	IT 1999, 2003; J & K CET 2004]
	(a) 60	(b) 32	(c) 4	(d) 64
Solution : (a)	Maximum value of $n = 4$			

34 Atomic Structure

So possible (maximum) no. of elements

 $N = 2 \times 1^{2} + 2 \times 2^{2} + 2 \times 3^{2} + 2 \times 4^{2} = 2 + 8 + 18 + 32 = 60.$

Tricky example: 1 If the atom $_{100}Fm^{257}$ follows the Bohr model and the radius of $_{100}Fm^{257}$ is *n* times the Bohr radius, then find n [IIT-JEE (Screening) 2003] (a) 100 (b) 200 (c) 4 (d) 1/4 $(r_m) = \left(\frac{m^2}{Z}\right)(0.53\,\text{\AA}) = (n \times 0.53\,\text{\AA}) \implies \frac{m^2}{Z} = n$ Solution : (d) m = 5 for $_{100}$ Fm^{257} (the outermost shell) and z = 100 $n = \frac{(5)^2}{100} = \frac{1}{4}$ *.*... Tricky example: 2 An energy of 24.6 *eV* is required to remove one of the electrons from a neutral helium atom. The energy (in *eV*) required to remove both the electrons from a neutral helium atom is (a) 79.0 (b) 51.8 (d) 38.2 (c) 49.2 After the removal of first electron remaining atom will be hydrogen like atom. Solution : (a) So energy required to remove second electron from the atom $E = 13.6 \times \frac{2^2}{1} = 54.4 \ eV$ \therefore Total energy required = 24.6 + 54.4 = 79 eV